Annual Report





BASTOB

Initiative for People's Self-Development

Annual Report 2016



Initiative for People's Self-Development



BASTOB is following a path of organizational sustainability, consistent with people's self-reliance.

Taking into consideration the fact that development work is a challenging job which requires combined efforts of many players involved in the process, BASTOB always encourages partnership and networking with government and like-minded organizations.

BASTOB has been blessed with experienced, energetic, and dynamic workers and members who are committed to achieve its goals. It believes in people's capacity and creativity, and also in participatory management and it is committed to ensure participation at every level.

Vision

BASTOB envisions a society in which the poor and disadvantaged people are developed and become self-reliant.

Mission Statement

BASTOB's goal is to establish a people-initiated development process and to ensure socio-economic development of people.

BASTOB is committed to follow the ideals of people's participation, institution building, human rights, gender equity, and care for the environment, poverty alleviation and people's sustainability in achieving its goals.

Core Values

- People's capacity and dignity
- Creativity and innovation
- Cost consciousness
- Honesty and integrity
- Culture and environment friendly development
- Discipline, participation, team work and openness





Message from the Chairperson

The past year was an active one for our organization. Several participants joined our programmes and our board was busy in 2016 with efforts to strengthen the organization. We believe in operating the organization as effectively and efficiently as possible.

In the fiscal year 2015-2016, BASTOB tremendously expanded its development activities specially the microfinance programme. We could not do it without the commitment of our staff members and volunteers. I am convinced that BASTOB is growing as a value - driven organization.

I do appreciate the staff members for their accomplishments and all programme participants for their enthusiastic support.

Thanks to our board members, donors, Govt. agencies, supporters and partners for their cooperation.

Professor Dr. Md. Golam Samdani Fakir

Chairperson

BASTOB Governing Board





Foreword

This report provides a review of BASTOB's accomplishments for the fiscal year 2015-2016 in relation to its mission statement and demonstrates the ways in which BASTOB has continued its efforts in providing relevant and quality results together with the programme participants.

As a value based organization BASTOB offered programmes that appeal to the people of the project areas. Thus we have been able to build long term relationship with our programme participants through our innovative financial and essential social development services.

We invested in sustainable projects and, through the involvement of our staffs, we actively manifested our goodwill and commitment to bring positive changes in the lives of the disadvantaged people of our project areas.

In implementing all designed programmes on time as scheduled, we had problems and obstacles but the dedication, sincerity and good intention of our coworkers made things easy. BASTOB coworkers deserve thanks and rewards for their efforts in achieving the societal Vision and Mission of the organization.

In the year 2015-2016, we implemented different programmes for Income and Employment Generation, Social Development, and Organizational Development. Under the Income and Employment Generation Programme, we continued our Microfinance Programme in 8 districts of Bangladesh with 31 branches. We have expanded our microfinance programmes in terms of geographic areas and programme participants. Palli Karma-Sahayak Foundation (PKSF), Anukul Foundation and members' savings were the main sources of funding. We have made linkages with several banks to finance the agricultural sectors. These also helped us to serve a larger community. We were able to increase the savings growth to 78%, outstanding loan to 98%, the number of members to 86%, borrower's growth to 94% and group growth to 92%.

Under the Social Development Programme, we implemented a good number of activities for improving the living standard and dignity of the underprivileged people of our working areas. There are 44 schools/ learning centres which create education




opportunity for the disadvantaged children. Scholarships are provided to 175 children who are from economically disadvantaged families so that they can continue their education. Health projects continue to address the primary health care need of the microfinance members, their family members as well as of the local poor people. The aim is to reduce the vulnerability of the people who cannot afford treatment costs. Several initiatives were taken for the migrant labourers to make the migration process safer and to decrease the risk of exploitation by unscrupulous intermediaries and labour recruiting agencies. The migrant workers were introduced to the bank in order to send the remittance through proper banking channel. Steps were taken to provide them various skills training before leaving the country. Enhancing Resources and Increasing Capacities of Poor Household towards Elimination of their Poverty (ENRICH) was implemented to end the poverty of 3805 households of Shilkhali Union of Pekua Upazilla, in Cox's Bazar district. Several initiatives such as the use of ICT, staff development, and policy formulation were initiated for organizational development and good governance.

On this occasion, we would also like to thank our partner organizations; Palli Karma-Sahayak Foundation (PKSF), Anukul Foundation, Manusher Jonno Foundation, Deutsch-Bengalische Kinderhilfe e.V., Ashar-Alo e.V., Southeast Bank Ltd., AB Bank Ltd., Midland Bank Ltd., Mercantile Bank Ltd., Bank Asia Ltd, Mutual Trust Bank, Ltd., IDLC and our other supporters at home and abroad. We extend our thanks to Microcredit Regulatory Authority (MRA), NGO Affairs Bureau, and all concerned authorities of the Government of Bangladesh for their sincere cooperation. We remember and do appreciate the contributions of our Board, General Body, staff-members, volunteers, microfinance group members and all the programme participants.

Ruhi Das

Exicutive Director

New Dar





ontents

l.	Vision, Mission, Core Values	i
II.	Message from the Chairperson	ii
III.	Foreword	iii
IV.	BASTOB : An Overview	01
V.	Historical Evolution	08
VI.	BASTOB PROGRAMMES	10
A.	INCOME AND EMPLOYMENT GENERATION PROGRAMME	11
A.1	Microfinance Programme (MFP)	12
В.	SOCIAL DEVELOPMENT PROGRAMME	19
B.1.	EDUCATION PROGRAMME	20
B.1.1.	Sultan Sofa Pathshala	20
B.1.2.	Su-Chala Project	20
B.1.3.	Ashar-Alo Education Development Project	22
B.1.4.	Goethe-Tagore Academy (GTA)	22
B.1.5.	Non-formal Primary Education	24
B.1.6.	Non-Formal Preprimary Education Programme	24
B.2.	PRIMARY HEALTH CARE SUPPORT PROJECT	24
B.3.	MAKING MIGRATION BETTER FOR THE LABOR MIGRANTS IN BANGLADESH (MMBLMB) 26
B.4	ENHANCING RESOURCES AND INCREASING CAPACITIES OF POOR HOUSEHOLD TOWARDS ELIMINATION OF THEIR POVERTY (ENRICH)	30
C.	ORGANIZATIONAL DEVELOPMENT	32
D.	ORGANIZATIONAL AUDIT REPORT 2015-2016 AN FINANCIAL STATEMENTS	34
	BASTOB Branch Offices	48



INSTITUTION:

BASTOB - Initiative for People's Self-Development, exceptionally believes in people's selfdevelopment on their own initiative. BASTOB's emphasis on socio-economic development and promotion of a culture of peace and the factors that determine the situation of the people in a society. Based on the prevailing socio-economic condition of the country, BASTOB's programme was carefully designed and the target people were encouraged to undertake and initiate their own development. BASTOB categorically emphasizes the needs of women, youth, and children, as well as the disadvantaged segments of the society.

BASTOB is a non-profit, non-partisan organization founded by a group of committed professionals and social workers. Since its inception on 4th July, 1997, BASTOB has been carrying out integrated development programmes with its programme participants.

Strategies

- Develop People's Institutions
- Provide Financial Support/Assistance
- Actively involve different stakeholders in planning
- □ Reduce gender discrimination
- Improve health and education
- Provide skills training
- Establish network/partnership
- Perform advocacy on various issues
- Protect human rights, environment, and adapt climate change initiatives
- Promote peace and culture
- □ Support environment friendly agriculture and forestry

CITIZEN CHARTERED:

Information Processing, Publishing, Preserving and Dissemination:

The address of the organization's Head Office and other Branch offices are available in the website, Facebook page, annual report and all branch offices. Any member can get the address, phone number, Fax number, Email ID, website address etc. of the head office or the branch offices by visiting these any time. And if there is any change in those data, all the concerned authorities, all members and other stakeholders will be immediately notified.

All information regarding the members' names,

addresses, loans and savings will be preserved by the branch office for six years.

The entire procedures of microfinance and other services of BASTOB are stored in the form of manuals/ policies in every branch. Anyone can have a look at these. All these manuals include information regarding the interest rates on loans and savings, other fees, process of giving and taking interest, process of loan provisions, deposit provision and so on.

There is an Information Officer in the Head Office who will provide all information as needed.

Any complaint from any member regarding the microfinance programme will be welcome and will be solved within two months, and the members concerned will be informed accordingly.

In case of a member's death, insurance claims (return of savings and settlement of outstanding loans) will be met within a maximum of 30 days.

Programme Report, Accounts Statements:

The organization has its own website namely, www.bastob.org. A wide range of information is available there and is accessible to the general public.

The annual statements of accounts are audited once a year by an accredited audit firm. The audit report is duly presented to the concerned authorities. It is also available at the organization's website and annual report.

The annual report of the organization, which includes pictures, audit report, facts and figures and other information, is published each year. This report is then provided to everyone concerned.

Every month, data and financial report on microfinance programme is produced, preserved and submitted to everyone concerned.

Financial Services:

Any person with financial difficulties irrespective of religion, caste or creed has the right to benefit from the financial services of BASTOB based on his/her ability to transact business.

Taka 25.00 is charged from the members for the admission form, loan application form and for the pass book.

Once the loan application is received, the loan is released within 10 days.

In case of the dissolution of the organization, the

members who have savings deposit will get preference, in claiming benefits.

The recipient of the loan can submit the name of any male or female as co-maker, who will be liable for the loan.

Males and females will get loans based on their respective abilities and experience.

Rights and Responsibilities of Members:

Any financially insolvent male or female irrespective of his/ her caste, creed, and religion is suitable to receive a loan from BASTOB.

As per policy of the organization, there are several savings schemes available to the members.

As per policy of the organization, members have the right to receive various loan schemes such as microcredit, enterprise loan, loan for the extremely poor, disaster mitigation loan, and other loans, depending on their capacity and qualification.

If a member does not have any unpaid loan balance, he or she has the right to withdraw membership, with his/her partial or full saving balance.

In order to avail of the services of the organization, members reserve the right to know clearly the terms and conditions of the organization in written or in oral form.

The members have to deposit their savings regularly. Payment of the received loan should be paid on the due date. Members have to be present in the weekly meetings and assist the organization to maintain the discipline in the group.

Members have the right to participate in different training courses and awareness programmes arranged by the organization.

According to the organizational policy, every member/member's nominee has the right to get insurance benefits such as saving refund, loan repayment etc.

As per policy of the organization the members will receive interests on the savings deposit in accordance with the existing rate of the organization.

Members will get rebate for early settlement of their loan installments.

Members can get update on their savings and loans by visiting the respective branch office during office hours.

To assure the members of the legality of the transaction, a staff member will record on the passbook their payment of the loan installment and their savings, and will sign the passbook.

According to the contract/agreement, loan installments, savings and premium of insurance have to be paid on the due date and members should also encourage other members to do so.

The received loan should be spent on a profitable enterprise skillfully to increase their income.

If a member does not have the ability to pay back the loan installment, he/she should not take loans from more than one source.



LEGAL STATUS:

BASTOB–Initiative for People's Self-Development, is registered with the NGO Affairs Bureau under the Prime Minister's Office, Registration No. FD-1263/98, dated 6 May 1998. It is also registered with the Societies Act No. S-3161(126)2003 dated 22 May 2003, as well as under Microcredit Regulatory Authority (MRA) License No. 01029-00170-00346 dated 29 October 2008, Tax Identification No.: 340108794091.



GOVERNANCE AND MANAGEMENT

General Body

The General Body of BASTOB consists of 18 members. This is a diverse group of people in terms of profession, age, geographic residence, etc. This is the supreme policy maker of the organization. All the General Body members believe in the constitution, vision, mission and core values of the organization.

They have a firm commitment to help develop the underprivileged people of Bangladesh. The General Body meets in the Annual General Meeting (AGM). The main function of the General Body is to approve the annual progress report, annual work plan, budget, audit report, selection of Auditor, election of the Governing Board and to amend the Articles and Memorandum of Association of the organization.



General Body of BASTOB

	· ·	
1.	Prof. Dr. Md. Golam Samdani Fakir	Chairperson
2.	Md. Gias Uddin Ahmed	Vice-Chairperson
3.	Md. Osman Ghoni	Treasurer
4.	Dr. Shamsun Nahar Ahmed	Board Member
5.	Dr. Nilufar Kamorez Jaha	u
6.	Md. Faruque Ahmed	u
7.	Mr. Jiptha Boiragee	u
8.	Ms. Sharmind Neelormi	General Body Member
9.	Ms. Maksuda Reza	II .
10.	Mr. Bani Amin Md. Sabuktagin Bhuiyan	u
11.	Ms. Agnesh Peris Baby	II
12.	Ms. Masuma Pervin	II
13.	Ms. Anima Mukti Gomes	II
14	Mr. Ronjit Halder	II
15.	Ms. Nasrin Jahan	II
16.	Mr. Suvash Ch. Mistary	и
17.	Mr. S.M. Emdadul Haque	и
18.	Mr. B.S. Sagor Barua	И

Governing Board:

BASTOB has a Governing Board with seven members. The Board consists of 1 Chairperson, 1 Vice-chairperson, 1 Treasurer and four members. The General Body elects the Governing Board for a period of three years. The Board meets at least four times a year or more as is deemed necessary by the organization. The Board takes the required management decisions and advises the Executive Director in implementing programmes and activities of the organization, in managing its affairs and in safeguarding the interests of the stakeholders involved in the different programmes and levels.



The Executive Director is not a member of the Governing Board but works as an ex-officio Member of Secretary. The Executive Director is the Chief Executive Officer (CEO) of the organization. He/ She is responsible for preparing the organizational plan, for overall management, implementation and monitoring the organizational activities and programmes. He/She has to raise funds and ensure its proper utilization. The Executive Director runs the day to day management of the organization with a skilled organizational set up at the central and branch levels.





The Governing Board of BASTOB For the Year 2014-2017



Prof. Dr. Md. Golam Samdani Fakir Chairperson



Md. Gias Uddin Ahmed Vice-Chairperson



Md. Osman Ghoni Treasurer



Dr. Shamsun Nahar Ahmed Member



Dr. Nilufar Kamorez Jaha Member



Faruque Ahmed Member



Mr. Jiptha Boiragee Member



Mr. Ruhi Das Secretary/Executive Director

Management Team:

Name of Employee	Designation		
Mr. Ruhi Das	Executive Director		
Mr. Md. Jamal Hossain	Director, Administration		
Mr. Ranjit Ch. Das	Programme Head		
Mr. Rustom Ali Mollah	Coordinator, Microfinance		
Mr. Hary Narayan Das Roni	Coordinator, Internal Audit		
Mr. Kingshu Kumer Majumder	Coordinator, Accounts		
Mr. Protap Kumar Roy	Asst. Coordinator Microfinnce		
Mr. Humayun Kabir Chowdhury	Manager, Internal Audit		
Mr. Md. Rafiqul Islam	Area Manager		
Mrs. Jahanara Hasan	Admin. & Education Officer		

The Organizational Policies/Manual/Guidelines:

BASTOB – Initiative for People's Self-Development, has developed various policies/manuals for good governance and efficient and effective management. The policies/manuals are regularly updated for effective use. Most of the policies/manuals are uploaded in the website, and a hard copy is available in the office. Presently BASTOB has the following policies/manuals:

- Organizational Constitution
- ☐ Finance Policies, Accounting Manuals
- □ Microfinance Management Manuals and policies
- □ Service Rule (HRM), Organizational Behaviour
- Gender Policy
- Child Protection Plan

- Information Disclosures Policy
- Staff Provident Fund/Gratuity Policy
- Laptop/Mobile Policy
- Transport Policy
- Citizen Charter

Present Working Areas:

SI.	District	Upazilla/Thana	Unions	Villages
1.	Cox's Bazar	3. Chakaria, Pekua and Cox's Bazar Sadar	25	85
2.	Dhaka	8. Dohar, Nawabganj, Keraniganj, Turag, Uttarkhan, Dhamrai, Saver, Demra	15	100
3	Munshiganj	2. Sirajdikhan, Sree Nagar	8	40
4	Gazipur	2. Kaliakoir, Gazipur Sadar	8	40
5	Narshingdi	2. Narshingdi Sadar, Polash	8	50
6	Narayanganj	5. Araihazar, Sonargaon, Bandar, Rupganj, Fatulla	12	60
7.	Manikganj	1. Singair	1	5
8.	Barisal	1. Gournadi	1	10
	8	24	78	390

V. HISTORICAL EVOLUTION OF BASTOB

1997	Year of Establishment
1998	BASTOB obtained Foreign Donation Registration from the NGO Affairs Bureau.
	Sent a Cultural Team to Germany
	Implemented massive relief works for the flood victims
	Organized Several Workshops to Develop organizational Vision-Mission, Strategies and Core Values
	Provided support to Shilpi Sultan Pathshala (School)
	Started Dressmaking training courses at Khilkhet, Dhaka
	Visited by NETZ's Chairperson Mr. Manfred Krueger and Executive Director Mr. Wolf-Matthias Gallien and Mr. Ingo Ritz
1999	BASTOB started Heath Project with the financial support of NETZ
	Started Mobile Trade Training School
	Started project on Bangla-Shur Cultural Training and Organizational Development Programme
	Implemented Rehabilitation Programme for the Flood Victims in Barisal and Dhaka
	His Excellency the German Ambassador visited the Health Project in Moheshkhali, Cox's Bazar
	Mr. Peter Dietzel and Mr. Manfred Krueger of Netz visited Projects of BASTOB
	Started Microfinance by providing interest free loan to 373 flood affected people.
	Formal Microfinance started with the financial support of LED, Liechtenstein via Mr. Selim and Mrs. Carmen Howlader
	Implemented Rehabilitation Project with financial support from Missio Austria and German Embassy
	Started Child to Child Health Education Programme
2000	Started Employment Generation and Children Education Project with the financial assistance of Liechtensteinentwicklungsdienst (LED) via Mrs. Carmen and Mr. Selim Howlader
	Started BASTOB infoCARE: training and education on information technology
	A Five Year Strategic Plan 2000-2004 was developed
	Capacity of staff members were developed through the partnership of NRT-Sampreeti and South Asia Partnership Bangladesh
	The Deputy Commissioner of Chanpai Nawabganj District inaugurated BASTOB Mobile Trade Training School in Shibganj, Chanpai Nawabganj
	DASCOH started providing Technical support to Health Projects
2001	Developed organizational policies on Human Resource Development, Gender and Financial Management Manual
	Received a small scale project on Computer Training from German Embassy
	Became Partner of CARE Bangladesh INCOME Project III
	Became partner of NGO Forum for Public Health
2002	Adolescent Programme started
	Started self-managed Saving and Credit Programme by the village organization and mothers' club members
	BASTOB became a partner of ActionAid Bangladesh for implementing REFLECT (Regenerated Freirian Literacy through Community Empowering Technique) in Chakaria, Cox's Bazar
	New Governing Board 2002-2004 was formed
	BASTOB became a partner of FAO to implement its Empowerment of Coastal Fisheries

	Community (ECFC) project in Chakaria and Pekua Upazillas of Cox's Bazar District. The other funder of the project was UNDP and Govt. of Bangladesh
	BASTOB started a joint venture project named 'Women Involvement in the Technology Transferring Process of Vegetable Production through Establishment of Vegetable Resource Base at Village Level.' from Agricultural Services Innovation and Reform Project (ASIRP). BASTOB was the Lead Partner among Mukti Cox's Bazar, PHALS and DAE, Cox's Bazar.
2003	A five year project named "Rural Education and Health Development Project" started in Barisal with the financial support of LED.
2004	Registration obtained from the Registrar of Joint Stock Companies under Societies Act.
2004	Became partner of Bangladesh Shishu Adhikar Forum (BSAF), Credit Development Forum (CDF), International Fellowship of Reconciliation (IFOR)
	New Governing Board was formed for the year 2004-2006
	Emergency relief programme implemented for the flood affected victims in Dhaka Areas
2005	Insurance system for the microfinance members introduced
	Special emphasis was given on savings mobilization
	Micro Enterprise Loan was introduced
2006	New Governing Board 2006-2008 was formed
	BASTOB recognized Microfinance as core programme and expanded its branches in Joypurhat and Cox's Bazar district
2007	Became a partner of Palli Karma-Sahayak Foundation (PKSF)
	Became a partner of RMMRU to implement "Capacity Building for Ensuring Safe Labour Migration (CABSLAM)" with the financial assistance of Manusher Jonno Foundation
	BASTOB undertook relief programme to the cyclone SIDR affected people and started rehabilitation programme for them
	Undertook relief works for flood affected people in Nawabganj and Keraniganj areas of Dhaka district
2008	Obtained license from Microcredit Regulatory Authority (MRA)
2009	Implemented a pilot project "Safety at Sea" by Bay of Bengal Programme (BOBP)
2010	Started Sultan Sofa Pataskala (School) at rural areas
	BASTOB started Primary Health Care Project with the support of Anukul Foundation and from the microfinance programme
	Became a member of the Banking with the Poor (BWTP)
2011	New Governing Board 2011-2014 was formed
2012	BASTOB computerized its accounts and microfinance programme
2013	Climate Change Programme
	Goethe-Tagore Academy
	Making Migration Better for the Labour Migrants in Bangladesh
2014	Skills Development Project for the Climate Change Victims
2015	Expansion of Microfinance Branches
	Linkage established with Commercial Banks to provide Agricultural Loans among the farmers
	Introduced Monthly Installment of Loans and Loan Duration was increased to two years
2016	Expanded the Microfinance Branches and started online of MIS and FIS
	Pre-Primary Education in partnership with BRAC







A. 1. Microfinance Programme (MFP)

Introduction:

Microfinance is the core programme of BASTOB. The main aim of this programme is to create employment opportunities and increase the income of the programme participants. The Microfinance programme of BASTOB reached 26951 families in the fiscal year 2015-2016. To alleviate the poverty of the disadvantaged section of the society, microfinance has been assisting the poor effectively in improving their living status and livelihood. Since the poor people cannot afford

any collateral against their loan, the microfinance services from a Microfinance Institution (MFI) are their only hope to get loan in an easy way without collateral.

Microfinance programme is implemented as per microfinance policy of BASTOB. The policy includes the guidelines for group formation, savings, credits, interest rates of savings and loans. The Credit manual is followed for field level implementation.



BASTOB started its microfinance programme in 1998, immediately after the flood, for the male farmers. After successful completion of this programme and upon the request of the programme partners, **BASTOB** microfinance with the financial assistance of Hilfe fuer Bangladesh, Liechtenstein. BASTOB became a partner of INCOME PROJECT III of CARE financial supports of CARE Bangladesh, the programme became more systematic, structured and visually acceptable. In 2007, BASTOB became a partner of Palli Karma-Sahayak Foundation (PKSF). With the financial, technical and capacity building activities of PKSF, BASTOB became an effective microfinance institution in Bangladesh. The microfinance programme expanded to 8 districts,

groups who were engaged in the agricultural activities and small trading. Post flood interest -free loan was provided to the flood affected started Bangladesh in 2001. As a result of technical and 24 Upazillas, 78 Unions and 390 villages. The report of 2015-2016 is focused on total MF programme as well as the initiatives taken during the reporting period.

A.2 Components

The Microfinance of BASTOB consists of five main components as stated below:

(a) Institution Building, (b) Savings Mobilization, (c) Providing Loan Facility, (d) Insurance and (e) Awareness Building and Capacity Development

a) Institution Building:

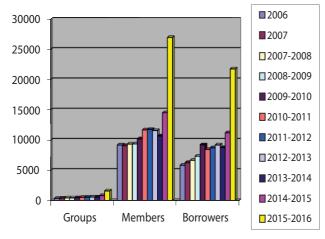
BASTOB MF Programme is composed of 2 types of groups; a) small groups and b) large groups (Samity). A small group consists of five members with one leader and large group consists of 5 to 6 small groups (25-30 members) with 3 executive committee members (Treasurer, Secretary and Chairperson). At the end of June 2016, there were 1578 groups of which 1544 were female and 34 were male.





Groups, Savers, and borrowers - Status of last 11 years:

Fiscal Year	Groups			Savers			Borrowers			
	Female	Male	Total	Female	Male	Total	Female	Male	Total	
2006	342	12	354	8,512	648	9,160	5,461	351	5812	
2007	390	12	402	8,615	451	9,066	5,901	376	6277	
2007-2008	403	12	415	8,728	595	9,323	6,158	473	6631	
2008-2009	416	13	429	8,517	834	9351	6603	719	7322	
2009-2010	415	42	457	9,272	912	10184	8398	798	9196	
2010-2011	465	54	519	10601	1064	11665	7574	872	8446	
2011-2012	483	67	550	10468	1273	11741	7569	1134	8703	
2012-2013	484	70	554	10285	1291	11576	8011	1159	9170	
2013-2014	485	71	556	9333	1332	10665	7542	1197	8739	
2014-2015	747	77	824	13219	1278	14497	10126	1045	11171	
2015-2016	1544	34	1578	25933	1018	26951	20931	813	21744	



(b) Savings Mobilization:

Mobilization of savings from the poor people is a very difficult task, as most of the members are from financially disadvantaged families with multifaceted vulnerabilities. Considering the situation and need of its programme partners, BASTOB developed an inclusive savings system so that everybody can participate in this programme. When members face financial difficulties or critical situation, BASTOB gives opportunity to its members to withdraw their savings according to their need. BASTOB keeps 10% of members' savings as fixed deposit in the scheduled banks and 5% as liquid money to meet the members' needs. The 85% of their savings is used as revolving loan fund to lend to the members. This savings fund is gradually increasing with the continuous motivational efforts. As of 30th June, 2016, the total savings is Taka 191,655,705.00 (US\$ 2,426,022). The Savings growth was 79.67% in this reporting period. The average savings per member is Taka 7,111.79 (US\$ 90.02).

Members get a minimum of 6% interest on their savings and it is deposited at their individual accounts at the end of the fiscal year. During the fiscal year 2015-2016, the members deposited Tk. 155,509,038.00, compared to Tk. 86,695,290.00 in 2014-2015. Withdrawal in 2015-2016 reached Taka 79,476,123.00 and in 2014-2015, withdrawal was



Tk. 64,394,520.00. Interest on the savings deposit was Taka 8,950,044.00 in 2015- 2016; while in 2014-2015, it was Taka 4,149,240.00. During the period from July 2015 to June 2016, there were four types of savings products (1) Mandatory Weekly Savings, (2) Mandatory Monthly Savings (3) Voluntary Savings and (4) Term Deposit.



Mandatory Weekly Savings: Every week the members have to deposit a certain amount of money. During the loan period they cannot withdraw this money. But they can withdraw this savings as soon as they pay their loan. Balance of the weekly savings as of June 30, 2016 was Tk. 151,991,120.00



Mandatory Monthly Savings: The members are also deposit certain amount of money on monthly basis. Under this program they can withdraw their savings at any time. Interest is paid up to 12% per annum. Balance as of June 30, 2016 was Tk. 18,582,245.00



Voluntary Savings: Members can save money in voluntarily savings programmes at weekly meetings as per their ability for an undefined period. This savings can be withdrawn at any time as per their need. Balance on June 30, 2016 is Tk. 12,704,772.00.

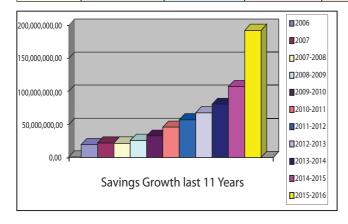


Term Deposit: This deposit is for a period of time as per willingness of the members. Members can withdraw their savings at any time. Interest rate is up to 12%. Balance of the Savings on term deposit as of June 30, 2016 was Tk. 8,377,568.00



Savings deposits, withdrawals and net balance in the last 11 years are as follows:

Year	Opening Savings	Deposits During the year	Interest paid	Savings Refund	Closing Balance	% of increase/	No of Savers	Avg. Save. Per Member
2006	13,720,675.00	12,309,796.00	858,386.00	7,485,719.00	19,403,138.00	41.42	9,160	2,118
2007	19,403,138.00	13,961,795.00	1,123,452.00	12,512,409.00	21,975,976.00	13.26	9,066	2,424
2007-2008	21,975,976.00	7,317,945.00	00	7,721,646.00	21,572,275.00	(1.84)	9,323	2,314
2008-2009	21,572,275.00	16,424,948.00	1,419,992.00	13,753,049.00	25,664,166.00	18.97	9,351	2,745
2009-2010	25,664,166.00	21,555,275.00	1,460,846.00	16,230,997.00	32,449,290.00	26.44	10,184	3,186
2010-2011	32,449,290.00	34,485,004.00	1,932,967.00	21,118,767.00	45,815,527.00	41.19%	11,665	3,928
2011-2012	45,,815,527.00	41,772,603.00	2,754,836.00	33,368,168.00	56,974,798.00	24.36%	11,741	4,853
2012-2013	56,974,798.00	44,907,904.00	3,160,069.00	37,649,148.00	67,393,623.00	18.29%	11576	5,822
2013-2014	67,393,623.00	51,952,268.00	3,811,192.00	42,934,347.00	80,222,736.00	19.04%	10,665	7,522
2014-2015	80,222,736	86,695,290	4,149,240	64,394,520	106,672,746	32.97%	14497	7,358.26
2015-2016	106,672,746	155,509,038	8,950,044	79,476,123	191,655,705	79.67%	26949	7,111.79



(c) Providing Loan Facility:

We provide loans to all potential members as per their needs ensuring their capacity for utilization of the loan. Members need to maintain a minimum of 5% on their savings deposit with us. The loan period is from six months to two years. The repayment policy is: one time full repayment, weekly repayments and monthly repayment. The rate of service charge varies according to the loan product. For the ultra-poor (Buniad), the service charge is 20% decline method and for other loans, the rate of service charge is 25%.



Borrowers need to pay the total amount of loan in 46 installments with a two-week grace period. A regular flow of fund to the economic activities of the members is essential. Demand for these services is gradually increasing both in the number of borrowers and in the amount of loan. During the fiscal year 2015-2016, BASTOB disbursed Tk. 891,518,000.00 among 21744 members (number of loans were 24897) and collected Tk. 625,256,499. Outstanding loans at the end of the year amounted to Taka 538,970,404.00.



Cumulative disbursement of microfinance up to June 2016 was Tk. 3,162,590,000.00 and collection

of Tk. 2,623,619,596.00 which was disbursed among 39130 members. The number of loans reached 117,760.

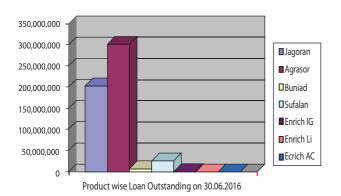
Members invested the loan amount in a variety of income generating activities. The performance of loan recovery of the organization was good with Cumulative Recovery Rate (CRR) and On Time Realization (OTR) rate of 99.67% & 99.32% respectively as of June, 2016.

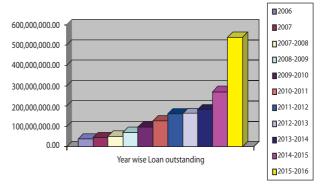


The loans include some specific loan products such as Jagoran (previously known as Rural Micro Credit - RMC), Agrasor (Micro Enterprise -ME), Buniad (Ultra Poor Program -UPP), Sufalan (Seasonal Loan), and Sahos (EFRRAP).

Product- wise Loan Outstanding for the last 3 years

SI.	Name of Loan Products	Balance on 30.06.2014	Balance on 30.06.2015	Balance on 30.06.2016
1.	Jagoran (Rural Micro Credit – RMC)	52,780,922	105,660,367	202,954,066.00
2	Agrasor (Micro Enterprise –ME)	123,790,615	141,100,244	302,005,967.00
3	Buniad (Ultra Poor Program –UPP)	4,055,209	4,550,758	7,274,637.00
4	Sufalan (Seasonal Loan)	2,660,169	21,397,534	25,723,745.00
5	Enrich Income Generation	00	00	840,319.00
6	Enrich Livelihood	00	00	10,000.00
7	Enrich Asset Creation	00	00	161,670.00
	Total	183,286,915	272,708,903	538,970,404.00





Loan Disbursement, realization and loan outstanding in the last 11 years:

Year	Opening Loan Outstanding	Loan Disbursement During the Year	Principal Realization	Service Charge collection	Closing Loan Outstanding	Increase/ Decrease	% of Increase/ Decrease Outstanding
2006	26,837,633.00	73,120,000.00	62,105,804.00	8,994,874.00	37,851,829.00	11,014,196.00	41%
2007	37,851,829.00	82,368,000.00	74,827,022.00	10,501,360.00	45,392,807.00	7,540,978.00	20%
2007-2008	45,392,807.00	96,146,000.00	82,189,393.00	10,798,706.00	51,982,568.00	6,589,761.00	15%
2008-2009	51,982,568.00	128,929,000.00	109,514,065.00	14,915,074.00	71,397,503.00	19,414,935.00	37%
2009-2010	71,397,503.00	181,203,000.00	157,474,738.00	19,905,997.00	95,125,765.00	23,728,262.00	33%
2010-2011	95,125,765.00	257,045,000.00	224,342,877.00	26,913,376.00	127,827,888.00	32,702,123.00	34%
2011-2012	127,827,888.00	301,175,000.00	267,583,453.00	34,288,100.00	161,419,435.00	33,591,547.00	26%
2012-2013	161,419,435.00	289,768,000.00	286,484,878.00	36,659,325.00	164,702,557.00	3,283,122.00	2%
2013-2014	164,702,557.00	320,388,000.00	301,803,642.00	37,312,555.00	183,286,915.00	18,584,358.00	11%
2014-2015	183,286,915.00	467,246,000.00	377,824,012.00	46,088,957.00	272,708,903.00	89,421,988.00	49%
2015-2016	272,708,903.00	891,518,000.00	625,256,499.00	97,730,254.00	538,970,404.00	266,261,501.00	97.64%



(d) Insurance:

In case of death or disability of the borrowers and borrowers' husbands/second loanee, the loan amount is cancelled and the total saving amount is refunded to the borrowers' nominees. If the members die without paying any installments, BASTOB provides full benefit to the members'

family. The borrowers have to pay Tk. 10.00 per thousand before the disbursement of the loan as premium for insurance. Until December 2014, the maximum insured amount was Tk. 150,000.00 for ME loan and premium was charged for the above mentioned amount. From January 2015, BASTOB has recovered the risk of 100% unpaid loan amount. During the year, we collected the total premium of Taka 5,016,577.00 and paid as claim Taka 1,521,327.00. At the end of the fiscal year the accumulated fund was Taka 12,518,903.00.

(e) Awareness Building and Capacity Development

BASTOB organized various awareness sessions such as health, education, dowry, safe labour migration, WatSan, during the meetings. The leaders of the Samity were provided a-day-long leadership training, and they are the ones who conducted the training.

Case Study

COWBOY IS NOW OWNER OF A COW-FARM



The axiom "If you can dream it, you can do it" became true to one Mohammad Dastogir of village Hijla in Keraniganj Upazilla under the district of Dhaka.

By dint of his strong will, hard work, honesty and patience, 41 year old Dastogir is now in possession of a Cow Farm. He worked silently to bring his dream into reality and now his success is shouting to everyone.


During his younger days Dastogir worked in a cow farm and was financially unstable. He used to take the cows of his employer to graze outside and dreamt of owning a cow farm one day. Persistently Dastogir made plans to make his dream true and finally the self-evident truth came into existence.

Actually, it was not easy for him to achieve his dream, but Dastogir never gave up his idea. One day, he decided to leave the job of a cow boy to start his own Cow Farm. However, he faced the challenge of looking for enough money since he was struggling to manage his family of one son, one daughter, his wife and his mother.

But he did not lose hope. Being inspired by his wife Alo Begum, he took the first loan of BDT 5000/- from BASTOB in the year 2004 and started his journey with just two cows to build his own Cow Farm. The Almighty favoured him. He continued his hard work with due sincerity and then after analyzing the benefits and risks, he took a second and third loan of bigger amounts to expand his farm gradually. He was able to make the BASTOB staff believe that his success was sure though risk was always there. Currently his loan amounts to BDT 350,000/-. Unbelievably Dastogir proved that his farm's growth was supported by his farm's earning. As an experienced entrepreneur Dastogir used his profits in a well-planned way to increase the number of cows and to beautifully manage the Farm. The cows are like his children.

Now he owns 24 cows and sells 60 kg milk in the market every day at BDT 60/- per kg. Thus he earns BDT 3600/- per day by selling milk. He plans to sell 75 kg every day in. He also raises calves into cows and sells them during Eid-ul-Fitr (a Muslim festival). His wife Alo Begum helps him in the farm. Both the husband and wife take care of the farm along with two hired employees. Dastogir knows and provides basic check-ups and cures for his cows when they are sick. But when their illness is more serious, he takes them to a veterinarian. Besides taking advice from the veterinarian about his cows, Dastogir is also very dedicated in taking care of his farm and its cleanliness.

Dastogir is now a popular smart cow farmer in the area. He is moving forward with dreams of making his farm the biggest Cow Farm in Keraniganj Upazilla. Alo Begum and Dastogir want to educate their children to the best of their capacity. His son reads in grade 5 and his daughter is in grade 4. If you meet Mohammad Dastogir at Hijla, you will find a self-confident face saying with smiles, 'where there is a will, there is a way.'



B.1. Education Programme

B.1.1. Sultan - Sofa Pathshala

This unique preschool was started for slum children in 1980. It was named Sultan-Sofa Pathshala in honor of the famous artist Sultan and the renowned writer Ahmed Sofa because of their love for disadvantaged children. NETZ Bangladesh – Partnership for Development and Justice contributed to run this Pathshala till 2009. Afterwards BASTOB changed the shape of the Pathshala and moved it from Dhaka city to the rural part of Dhaka and to Cox's Bazar. Now, this Pathshala nurtures children between the ages of 4 and 6 years so that they can get admission in



Government Primary schools. The main concept of the Pathshala is to make children prepared for school by providing in–house coaching. Children get basic education and learn values, behaviour and hygiene practices.



From July 2015, BASTOB has been running 8 of these Pathshalas: 5 in Dhaka and 3 in Cox's Bazar for a total of 240 children. From January 2016, the Pathsalas have been run in Cox's Bazar area in partnership with BRAC. In Cox's Bazar there are 5 such schools called non-formal pre-primary schools. In each Pathshala, one female teacher is assigned to facilitate the day to day activities of the class for a period of 3 hours daily. The children are given clothes and books at the start of classes.

B.1.2. SU-CHALA-"Save Urban Children from Hazardous jobs and Assistance for Linking with the Academy"

Introduction:

BASTOB has completed its 4 years of SU-CHALA project. It is a project for working children who miss their basic education due to their family problems. The project is supported by Anukul Foundation. There are 32 boys and girls who receive scholarship money every month to continue their studies in the schools. These children are from different working areas of BASTOB, mostly from Keraniganj and Turag Thana of Dhaka District. Women who are heads of poor families are considered as potential stakeholders in the selection process. BASTOB is implementing the project as the partner of Anukul Foundation.



The major objective of Su-chala project is to ensure basic education for the poor working children by providing monthly scholarship. This report provides details of the Su-chala project activities which were carried out during the year 2015-2016.

Status of the children:

A total of 32 children received scholarship during the year 2015-2016 in 3 different working areas; 10



from Ruhitpur, 12 from Kholamora and 10 from Badaldi. Out of 32 students 9 dropped out due to different reasons. Some did not pass the Primary School Certificate Examination, others failed in the school examination, or went to school irregularly, and they returned to work again. However we have included new students in this programme as per discussion with Anukul Foundation.

Examination Results:

All 32 students appeared in the Primary School Certificate examinations. Out of the 32 students, 25 passed successfully and 7 students did not.

Discontinuation of Children: Because of the examination results and their overall weak performance, a few children could not continue in Uttara, Ruhitpur and Kholamora areas. A total of 9 children discontinued in the year 2015 and those vacancies were filled up by another set of 9 children in the year 2016.

Procedure of giving scholarship-money:

Scholarship was provided to the students on the 10th day of each month. Guardians reported to the area office to collect the scholarship-money. Each student received Taka 500/= per month. But on the first month every student was given extra Taka 800/= to buy books, clothes and shoes. The students were asked to sign their name on the master role sheet before the money was collected by their guardians. In each area office of BASTOB, the money was disbursed under the supervision of the Branch Manager.



Use of Scholarship-money:

This money was mainly used for educational purpose including school-day conveyance, tiffin etc.

Guardians' Meetings:

The meeting of the guardians was held every month when the scholarship-money was disbursed. In the meeting, besides the distribution of money, the students' performance, personal and family cleanliness, behaviour of the children and role of the parents were also discussed. We organized 2 parents and teachers meetings in two different areas in the year 2015-2016 and discussed various issues related to the children and the role of the parents in the house and in sending their children to school. Local government officials specially the Upazilla Nirbahi Officer (UNO) was present at the meeting. The school teachers provided the necessary report and feedback to the parents.

Monitoring of the project:

During the monthly gatherings of the guardians, teachers reported to the parents their children's monthly performance in the schools and parents reported the status of their household studies as well as the children's daily cleanliness. The local Branch Managers used to make periodical visits to see the children's school performance. The teachers were interviewed regarding the status of each student.

Benefits of the project:

The Su-chala project created an opportunity for the poor vulnerable working children to continue their studies in the school. It was not possible for the selected 32 students to continue their study in the school because of financial difficulty. The women headed households were the main target group for this project. This project not only gave them an opportunity to study, but also gave them the mental satisfaction of being able to run their normal life in the society. The guardians were also



happy to see their children in the schools. This year a good number of students got very good results in the school. One of them named Belboran became 1st in the class and four of them obtained Grade A.

Challenge:

This programme brought a reasonable positive impact in the working areas and increased the image of BASTOB in the locality. The main challenge was that many students did not do well

in school because of want of home-care. BASTOB helped the parents provide the needed assistance.

Case Study Supti Akter is getting her regular education

Supti Akter, daughter of Mrs. Selina Begum and late Helal Uddin, is from West Bamunshur, Keraniganj, Dhaka. She joined the Su-chala Project scholarship programme on 1st January 2012. When her father was alive, she went to school but she did not receive from him the father's love and affection that she needed. After losing her father she could not continue her studies and her mother pushed her to work with her elder brother in selling flowers in the market.

When her mother came to know that BASTOB was providing scholarship to the poor working children, she presented the name of her daughter so that she can continue studying. BASTOB and Anukul Foundation jointly visited their family and selected Supti for the Su-Chala Scholarship programme. Since then Suptihas continued her studies and successfully completed her Primary School Certificate (PSC) programme obtaining Grade A.

Supti is a case of a student who could not go to school because of her family's economic problem. The Su-Chala project gave her the opportunity to continue studying and to complete the PSC exam. She herself and her mother are very grateful to BASTOB and Anukul Foundation for providing this support.

B.1.3. Ashar-Alo Education Development Project for the Poor Children.

This is a scholarship Programme implemented in Barisal district. The main aim is to provide financial support to the poor and meritorious children so



that they can continue their studies. The duration of this second phase is from July 2011 to

December 2017. Ashar Alo. e.V. Germany is providing financial support for this project. During the year 2015-2016 a total of 175 children got scholarships under this programme.



B.1.4. Goethe-Tagore Academy (GTA)

Goethe-Tagore Academy is a joint project of BASTOB and DEUTSCH-BENGALISCHE KINDERHILFE (DBK). The aims of this project are to maintain a standard, respectable position in society and to



give its students quality basic education while getting rid of the excessive pressure of doing home work.



The learning method of this academy is to facilitate completion of specific lessons during school hours, so that the students don't have pressure of any kind due to home situations. This academy believes that the experience and cooperation of the teachers will make the students' basic education strong and will give them a bright future.





The initial concept of the school was that 80% of the children will pay school fees as in other private schools in Bangladesh. The other 20% of the children will not pay school fees. They will be selected from poor families especially from lower caste/social group, children from garment factories and the day labourers.



The school started in 2013 with 24 students. In the year 2016, there were 71 students of whom 19 were in the Play Group, 24 in the Nursery, 8 in KG class, and 11 were in class One. In class two there were 6 and in class three there were 3 students. The parents of the students are very poor. Majority of the parents are garment workers, security guards, house maids, small shop keepers, rickshaw pullers, vegetable sellers, etc.

B.1.5. Non-Formal Primary Education Programme

BASTOB is implementing Non-Formal Education Programme under the BRAC Education Support Programme (BESP). Under this project, BASTOB is running 6 primary schools in Chakaria, Cox's Bazar.



There are six teachers for six schools and one supervisor. In each school there are 30 students. There are a total of 180 students, 60 boys and 120 girls. All the teachers are female. BRAC Bangladesh is providing the necessary financial and technical



support to implement this project. This year (2016), the students of this program are going to appear at the Primary School Certificate (PSC) Examination.

B.1.6. Non-Formal Pre-Primary Education Programme

BASTOB started Non-Formal Preprimary School from January 2016 in Chakaria Upazilla of Cox's Bazar District.



BRAC Bangladesh is supporting this program. BASTOB contributes 10% of the project cost. There are 5 such schools and each school has 30 pupils under a female teacher. On 30th June, 2016 there were a total of 139 children attending the schools. Dropout students were 11. They are using books and other educational materials developed by BRAC.

After completing the pre-primary level, the children will be assisted to get admission in the nearby primary schools. Details of the schools are as follows:

SI.	Name of School	Admitted Students	Present Students		Total Students	
			Male	Female		
1	Pagabil Pre-Primary School	30	19	8	27	
2	Maizpara Pre-Primary School	30	15	12	27	
3	Ringbong Pre-Primary School	30	14	16	30	
4	Sairakhali Pre-Primary School	30	14	13	27	
5	Muslimnagar Pre-Primary School	30	19	9	28	
	Total	150	81	58	139	

B2-Health Programme

BASTOB has successfully completed the 5th year of the Health Service Centre Program with the continuous support of Anukul Foundation. To address the health education and basic treatment needs of BASTOB's microfinance members as well as their family members and local poor people, BASTOB started this venture on 1st July 2011 with the financial assistance of Anukul Foundation.

It is significant that the microfinance programme of BASTOB is not only addressing the financial need of the members but also other various needs like:

- health education
- skills development training
- entrepreneurship training
- mass awareness programs in different social issues of the members



The objectives of the health project are: a) to address the primary health care needs of the BASTOB microfinance members, their family members and local poor people and b) to reduce the family disease of MF members and local community by providing health awareness education and basic treatment.

Activities Carried out During the Reporting Period:

The following activities were carried out during the reporting period from 1st July 2015 to 30th June 2016. All the activities were focused on BASTOB group members and non-group members who are living around the microfinance areas of BASTOB. Especially addressed were the health issues of women and children.

Treatment support to the Children: Women and children are the main target groups of this project. To provide the basic health treatment needs of the children and women, BASTOB Health Service Centre (BHSC) was established in 2012 for the microfinance members and their family members. All the group members are motivated to bring their children to the BHSC to have their basic treatments. This year a total of 566 children (number of visit were 11232) received basic health treatment under the direct support of a paramedic doctor. The children mostly suffered from Cough and Cold, Fever, Skin Disease, Indigestion, Diarrhea etc.



General treatment for Women: A total of 1987 women (from groups 1377 and from non-groups 610) received basic treatment from BHSC. Women mostly suffered from High Blood Pressure, Physical weakness, Waist pain, Cough and Cold, Fever, Skin Disease, Pregnancy problem, Stomach and Body pain, etc.

Prenatal Care Service: During this reporting period a total of 888 women received prenatal care service from BHSC. Most of them were from the microfinance group and 251 women were not members of any microfinance group. The women were very satisfied to have this advance support.

Services to Pregnant women: A total of 310 pregnant women (group members 212 and local people 98) received basic treatment from BHSC.



Out of 310 pregnant women 90 had safe delivery at home, 70 normal deliveries in the hospital and 40 Caesarian deliveries at the hospital. Up until this reporting period, 110 pregnant women are continuously coming for regular checkup at BHSC.

Post Delivery Care services: Post-delivery treatment was provided to 447 women patients among them 299 from the microfinance group and 176 from non-microfinance group. The post-delivery patients who visited our centre were 690.

Treatment support for Men: Men are also part of the project. This year a good number of male patients came to consult the doctor at BHSC. A total of 939 male patients (MF group 596 and local people 343) came to get this basic treatment support during the reporting period. Most of them are the direct members of Microfinance Programme and they are living around the office. The main diseases among the men were Cough and Cold, Fever, Headache, Stomachache, High Blood Pressure, Waist pain, Diabetes etc.

Health Education for the Local Community:

Health awareness service is also going on under the auspices of BHSC. A total of 92 group meetings were conducted during the reporting period. Average attendance in each meeting was 25 members. Basic health education was provided by paramedics and midwives to all group members in the field of:

- Baby Care
- Food and Nutrition
- Water and Sanitation
- HIV-Aids
- Mother-Care
- Adolescent Growth Education
- Early Pregnancy
- Early Marriage problem

Patients Referred to the Hospital: BHSC refers patients with complicated diseases to nearby government or private hospital. A very good linkage is established with the local private and government hospitals to ensure better treatment for our micro-finance members. Patients from BASTOB get a minimum of 25% discount from the private hospitals. A total of 150 serious patients were referred to the hospitals during the reporting period.

Medicine Support: Pregnant women, registered with BHSC, received Iron and Calcium Tablets regularly as per need, free of cost. This support was provided considering the iron and calcium deficiencies of the pregnant women.

B.3. Making Migration Better for the Labour Migrants in Bangladesh (MMBLMB)

Labour migration is currently the source of income for over 10.04 million labour migrants and their families in Bangladesh. It is one of the core sources of earning foreign currency. However, the absences of adequate regulatory and supportive framework limit the benefits and increase the risk of exploitation by unscrupulous intermediaries and labour recruiting agencies. Poor migrants are mostly unskilled, and they lack basic knowledge about their options and rights at home and abroad. Now it is recognized that international labour migrants of Bangladesh have been suffering from fraudulence, complexity and various hassles in their migration process. In order to reduce these problems of labor migrants, some development organizations are active in Bangladesh. In this backdrop, BASTOB has been implementing programmatic interventions in different areas of Bangladesh, for the last couple of years, to ensure safe labour migration through disseminating Safe Migration Information among potential migrants.

BASTOB started it journey in the field of safe labor migration from 1st March 2007 with the technical and





financial support of Refugee and Migratory Movements Research Unit (RMMRU) in Keraniganj and Nawabganj Upazila of Dhaka, District. RMMRU continued this project support to BASTOB till 31st March 2013. To continue these efforts, BASTOB entered into partnership with Manusher Jonno Foundation (MJF) from October 2013 and started implementing a 39-month project "Making Migration Better for the Labor Migrants in Bangladesh (MMBLMB). The project areas are in Keraniganj, Nawabganj and Dohar Upazillas of Dhaka district.



The Goal of the project is to improve security and livelihoods of the out labour migrants in Bangladesh through creating the migration process safe and secured.

To achieve the project goal, capacity of the potential migrants were increased by providing necessary information on migration process, reducing the complexities and fraudulence, developing occupational skills and influence different Government institutions for a safer migration process



BASTOB is trying hard to implement this project activity to ensure migration process safe and secured. The major activities of this project are forming Migration Support Providing Committee (MSPC) to ensure migration support at local level, raising



awareness to the migrant community using various media, conduct pre-decision and pre departure training, making linkages with banks, local leaders and



local journalist migration friendly, assist to reduce fraudulence, building linkage with technical training center for creating skill labor force and ensuring safe migration with proper passport, visa, job contact, BMET registration and training.



Organized Migration Fair:

A day long migration fair was arranged on 7th December 2015 at ShohidMinar ground of Nawabganj, Dhaka. The objective of the migration fair was to introduce the services of local banks, technical training institutes, recruiting agencies, NGOs and Migration Service Providing Committee (MSPC) in related to ensure safe labour migration. A total of 5 banks, 1 TTC, 1 Recruiting Agency, 3 NGOs and 3 MSPC committees attended in the fair and shared



their migration related services to the audience who came to this migration fair. The migration fair was inaugurated by Mrs. Advocate Salma Islam, Member of Parliament, Government of the People's Republic of Bangladesh. Ms. Sarowat Binte Islam, Senior Program Manger, MJF and AC land, NawabganjUpazilla were present as special guests. Local elites, social and political leaders were also present.



Cultural program including drama and traditional folk song was organized at the fair ground to make this fair attractive to the audience and invited guests. A total of 500 people joined this fair and get necessary information regarding safe labour migration.

The number of activities carried out during the reporting period

Activity/Sub Activities Target Achievement Attendees			Total				
			Female	Male	Girls	Boys	
Monthly Coordination Meeting with MSPC Member	144	40	484	1,739	-	-	2,223
Counseling	288	287	1,623	2,661	-	-	4,284
Migrant Family Meeting	48	48	1,375	124	-	-	1,499
Sharing meeting with Students	12	12	-	-	405	399	724
Pre-decision training for interested migrants	4	4	79	18	-	-	97
Pre-departure training for Migrants Workers	8	8	53	129	-	-	182
Sharing Meeting with Teachers	4	4	-	70	-	-	70
Religious Leaders Orientation	1	-	-	-	-	-	-
Banker Meeting	1	1	3	26	-	-	29
Local Journalists and Leaders Meeting	1	1	205	165	23	37	430
Jarigan	1	1	205	165	23	37	430
Organize Street Drama	1	1	175	65	12	15	267
Observe International Migration Day	4	4	79	18	-	-	97
Migration Fair	1	1	205	165	23	37	430
Documentary Film on Migration	36	46	875	923	447	570	2,815
Assisted in Obtaining Passport	-	-	122	202	-	-	324
Bank Account Opening	-	-	14	85	-	-	99
Participation in Vocational Training	-	-	84	26	-	-	110
Verification of Visa and Agreement	-	-	19	34	-	-	53
BMET Registration	-	-	9	8			17
Primary Stakeholders			5,631	6,708	933	1,015	14,287
Secondary Stakeholders			14,078	16,770	2,333	2,538	35,718
Total Stakeholders			19,709	23,478	3,266	3,553	50,005
	Monthly Coordination Meeting with MSPC Member Counseling Migrant Family Meeting Sharing meeting with Students Pre-decision training for interested migrants Pre-departure training for Migrants Workers Sharing Meeting with Teachers Religious Leaders Orientation Banker Meeting Local Journalists and Leaders Meeting Jarigan Organize Street Drama Observe International Migration Day Migration Fair Documentary Film on Migration Assisted in Obtaining Passport Bank Account Opening Participation in Vocational Training Verification of Visa and Agreement BMET Registration Primary Stakeholders Secondary Stakeholders	Monthly Coordination Meeting with MSPC Member Counseling 288 Migrant Family Meeting 48 Sharing meeting with Students 12 Pre-decision training for interested migrants 4 Pre-departure training for Migrants Workers 8 Sharing Meeting with Teachers 4 Religious Leaders Orientation 1 Banker Meeting 1 Local Journalists and Leaders Meeting 1 Jarigan 1 Organize Street Drama 1 Observe International Migration Day 4 Migration Fair 1 Documentary Film on Migration 36 Assisted in Obtaining Passport - Bank Account Opening - Participation in Vocational Training Verification of Visa and Agreement - BMET Registration - Primary Stakeholders Secondary Stakeholders	Monthly Coordination Meeting with MSPC Member 144 40 Counseling 288 287 Migrant Family Meeting 48 48 Sharing meeting with Students 12 12 Pre-decision training for interested migrants 4 4 Pre-departure training for Migrants Workers 8 8 Sharing Meeting with Teachers 4 4 Religious Leaders Orientation 1 - Banker Meeting 1 1 Local Journalists and Leaders Meeting 1 1 Jarigan 1 1 Organize Street Drama 1 1 Observe International Migration Day 4 4 Migration Fair 1 1 Documentary Film on Migration 36 46 Assisted in Obtaining Passport - Bank Account Opening - Participation in Vocational Training - Verification of Visa and Agreement - BMET Registration - Primary Stakeholders Secondary Stakeholders	Monthly Coordination Meeting with MSPC Member 144 40 484 Counseling 288 287 1,623 Migrant Family Meeting 48 48 1,375 Sharing meeting with Students 12 12 - Pre-decision training for interested migrants 4 4 79 Pre-departure training for Migrants Workers 8 8 53 Sharing Meeting with Teachers 4 4 - Religious Leaders Orientation 1 Banker Meeting 1 1 3 Local Journalists and Leaders Meeting 1 1 205 Jarigan 1 1 205 Organize Street Drama 1 1 175 Observe International Migration Day 4 4 79 Migration Fair 1 1 205 Documentary Film on Migration 36 46 875 Assisted in Obtaining Passport - 122 Bank Account Opening - 14 Participation in Vocational Training - 84 Verification of Visa and Agreement - 9 Primary Stakeholders 5,631 Secondary Stakeholders 14,078	Monthly Coordination Meeting with MSPC Member 144 40 484 1,739 Counseling 288 287 1,623 2,661 Migrant Family Meeting 48 48 1,375 124 Sharing meeting with Students 12 12 - - Pre-decision training for interested migrants 4 4 79 18 Pre-departure training for Migrants Workers 8 8 53 129 Sharing Meeting with Teachers 4 4 - 70 Religious Leaders Orientation 1 - - - Religious Leaders Orientation 1 - - - Banker Meeting 1 1 3 26 Local Journalists and Leaders Meeting 1 1 205 165 Jarigan 1 1 205 165 Organize Street Drama 1 1 175 65 Observe International Migration Day 4 4 79 18	Name Female Male Girls	Monthly Coordination Meeting with MSPC Member 144 40 484 1,739 - - Counseling 288 287 1,623 2,661 - - Migrant Family Meeting 48 48 1,375 124 - - Sharing meeting with Students 12 12 - - 405 399 Pre-decision training for interested migrants 4 4 79 18 - - Pre-departure training for Migrants Workers 8 8 53 129 - - Sharing Meeting with Teachers 4 4 - 70 - - Religious Leaders Orientation 1 - - - - - Banker Meeting 1 1 3 26 - - - Local Journalists and Leaders Meeting 1 1 205 165 23 37 Organize Street Drama 1 1 175 65 12 15

Case Study:

Ms. Luthfa Begum, a successful Female Migrant

Ms. Luthfa Begum, Chakoria, Sholla, Nawabganj, Dhaka got married to Md. Absar who was used to beat her regular basis. Finding no other ways she returned back to her parent's house to save her life with her two daughters Afsana 9 and Rukshana 8. Her parent was not solvent enough to maintain such a big family consisting of 8 members. She was over burden to this family with her two daughters. Being the eldest daughter of the family she decided to do something for her family.

She came to know some of the villagers are living abroad and earning regular basis to maintain their families. She decided herself to go abroad and move accordingly searching the sources to know more about the process of safe labour migration.

Ms. Luthfa would know that BASTOB is working the field of safe labor migration and conducting migrant's workers family members meeting around their village. She joined one of the migrant's family members meetings at her village and came to know necessary information regarding her migration to abroad as the domestic worker. BASTOB explained her total process of safe labour migration especially cost of migration, various steps, passport, visa, job contact, medical checkup, opening bank account, process of complain both in the country of origin and country of destination etc. She was found very serious during the migrant's family meeting and committed to follow the process.

She was searching local reliable recruiting agencies and brokers to go abroad and finally she got one local broker named Mr. Mortaz Ali who gave her commitment to send her in Dubai as the domestic worker. She spent a total of 40,000.00 Taka including her passport and visa process and finally her dreams come in true by getting job in Dubai an amounting of Taka 14,000.00 per month. She took all necessary trainings and fulfills all government procedure to go abroad safely. She found a very good house owner who paid her monthly salary regular basis and allow her to speak time to time to the family members in Bangladesh. She is very happy with this job and solving her family financial crisis gradually. She is now thinking of her two daughters and she would like to see them as the educated girls. She is thankful to BASTOB. `









B.4. Enhancing Resources and Increasing Capacities of Poor Households towards Elimination of Their Poverty (ENRICH)

Enhancing Resources and Increasing Capacities of Poor Household towards Elimination of their Poverty (ENRICH) is an integrated pilot project which started in July 2014 with the support of PKSF. This is being implemented in Shilkhali Union of Pekua Upazilla under the District of Cox's Bazar.



The Programme seeks to end poverty of 3805 households of Shilkhali Union where 17930 people are living. BASTOB has been working with those poor household members in association with the local government and other committed stakeholders to help them lift themselves out of poverty, so that they can bring changes in their socio-economic condition by themselves.





ENRICH created opportunities for them to have access to appropriate technologies as well as to health and education so that their empowerment and productivity would increase.

These enabled them to optimize returns from their market operations. The major activities that are being implemented under the ENRICH programme are listed below:



SI. No	Particulars	Reporting Year 2015-2016		Cumulative	
''	Particulars	Achieve	Target	Achievement	
			ment		
Α	Health Programme				
1	Health Card Sale	1200	614	915	
2	Organized Static Clinic	240	215	348	
3	Service provided to the				
	members	2400	1771	2373	
4	Organized Satellite Clinic	48	38	63	
5	Provided Service to				
	Members through				
	Satellite Clinic	1200	951	1478	
6	Organized Health Camp	4	3	6	
7	Provided Service to				
	Members through				
	Health Camp	400	238	498	
8	Organized Eye Camp	1	1	2	
9	Provided Service to				
	Members Through				
	eye Camp	150	114	249	
10	Health Awareness				
	Raising Meeting	288	238	342	
11	Diabetes Check up	300	118	303	
12	Distribution of Poster/Leaflet				
	on Health Services	1500	0	0	
В	Education Programme				
1	Number of Villages				
	with Education Centre			20	
2	Running Education Centre			30	
3	Students	M-414,	F-413	827	
4	Guardians Meeting	360	360		



C.1. Staff Development:

BASTOB believes in continuous staff development and professional growth in their respective fields. With the financial assistance of PKSF and Anukul Foundation as well as BASTOB's own contribution several training courses were conducted during the reporting period. The courses included micro enterprise management and lending, micro enterprise development,



savings and credit management, accounts management, TOT, credit programme management, and group dynamics. 55 staff members from different levels participated in the above mentioned training courses. Most of the training courses were organized by PKSF, Institute of Microfinance and Anukul Foundation.



Four staff members of BASTOB, Mr. Kinghsu Kumer Majumder, Mr. Sumon Kumar Sen, Mrs. Sathi Bramhachari and Mrs. Monowara Begum who spent a decade with BASTOB were awarded with certificates, crests and cash money.

C.2. Computerization of Accounts and Microfinance programme:

Accounts and management information system of all the branches and the head office of BASTOB are maintained by Grameen Solution software. Up to ftware was offline but from April 2016the online process started.





C. 3. Governing Board's Activity in 2015-2016:

During the year, the Governing Board played a very supportive role. Some of the activities of the Governing Board are as follows:

Four Governing Board Meetings were held during the fiscal year 2015-2016. The Service Rule, Credit Policy, Financial Policy were reviewed and upgraded.





ORGANISATIONAL AUDIT REPORT 2015-2016 AND FINANCIAL STATEMENTS







Five Years Summary

Financial Statement

As would be evident from the audit report, BASTOB has been implementing multiple programs since its inception for which it is receiving fund, grants & soft loan from a number of organization. The financial status of the organization for the year ended June 2016 may be glanced below:

BASTOB Microfinance Program Comparative Statement of Financial Position (Five Years) as on June 30

	Amounting in TK.					
Particulars:			ncial Year			
	2011-12	2012-13	2013-14	2014-15	2015-16	
Non- Current Assets:						
Property, Plant and Equipment	24,081,466	24,278,086	28,430,981	29,199,956	36,456,632	
Investment	14,638,314	26,730,586	32,696,570	41,509,388	48,237,250	
Total Non-Current Assets	38,719,780	51,008,672	61,127,551	70,709,344	84,693,882	
Current Assets:						
Loan to Clients:	161,419,435	164,702,557	183,286,915	272,708,903	538,970,404	
Accounts Receivable-Advance	3,047,991	11,698,779	13,738,503	4,236,460	5,707,918	
Cash in hand	68,877	161,746	306,596	273,103	380,517	
Cash at Bank	8,999,359	15,754,986	11,744,700	18,980,861	10,886,518	
Total Current Assets:	173,535,662	192,318,068	209,076,714	296,199,327	555,945,357	
Total Properties and Assets	212,255,442	243,326,740	270,204,265	366,908,671	640,639,239	
Capital Fund & Liabilities						
Cumulative Surplus	21,713,320	24,893,930	27,878,645	40,335,201	59,761,024	
Reserve Fund	1,043,535	2,765,992	3,097,627	4,481,689	6,640,114	
Loan Loss Reserve Fund (Good Loan)	-	-	-	2,640,145	5,295,417	
Disaster Management Fund (DMF)	1,426,964	1,827,293	2,232,814	2,675,558	-	
Total Capital Fund:	24,183,819	29,487,215	33,209,086	50,132,593	71,696,555	
Non-Current Liabilities:						
Accounts Payable PKSF	86,116,665	93,166,666	107,950,000	108,116,665	127,849,998	
Bank Loan Payable	-	-	-	53,500,000	197,900,000	
Anukul Foundation	25,684,401	27,799,466	30,553,799	29,874,647	33,693,252	
Project Loan Payable	7,621,309	10,521,657	2,397,297	1,075,071	191,852	
Total Non- Current Liabilities	119,422,375	131,487,789	140,901,096	192,566,383	359,635,102	
Current Liabilities:						
Members Savings Deposit	56,974,798	67,393,623	80,222,736	106,672,746	191,655,705	
Loan risk Fund (Member welfare)	5,575,456	6,948,206	9,023,653	12,518,903	12,982,435	
Loan Loss Reserve Fund	5,054,251	6,554,816	4,765,635	2,993,490	3,383,213	
Provision on Expenses	8,250	8,524	116,040	-	63,290	
Accumulated Depreciation Fund	1,036,493	1,446,567	1,966,019	2,024,556	1,222,939	
Total Current Liabilities	68,649,248	82,351,736	96,094,083	124,209,695	209,307,582	
Total Capital Fund & Liabilities	212,255,442	243,326,740	270,204,265	366,908,671	640,639,239	

BASTOB Microfinance Program

Comparative Statement of Comprehensive Income (Five Years) as on June 30

	Amounting in TK.					
Particulars:	Financial Year					
	2011-12	2012-13	2013-14	2014-15	2015-16	
INCOME						
Service Charges on Loan	34,288,100	36,659,325	37,312,555	46,088,957	98,384,690	
Overhead from Projects Fund	-	-	-	8,545,275	-	
Bank Interest	145,009	449,192	524,027	685,969	326,402	
Bank Interest on FDR	678,754	1,952,239	2,059,052	1,578,134	3,430,197	
Membership Fees	-	-	1,620	67,420	202,560	
Sale of Pass Books and Loan Forms	127,725	117,145	117,175	166,740	339,445	
Miscellaneous Income	68,610	249,877	183,648	90,676	20,500	
Total Income:	35,308,198	39,427,778	40,198,077	57,223,171	102,703,794	
EXPENDITURE:						
Service Charge paid to PKSF	2,777,672	4,219,049	4,458,250	6,189,076	5,848,584	
Service Charge paid to Bank	-	-	-	-	10,622,448	
Service Charge paid to Anukul Foun.	2,141,540	2,466,598	2,456,947	2,748,246	2,453,701	
Interest on Members Savings	2,754,836	3,160,069	3,811,192	4,149,240	8,950,044	
Bank and TT/DO Charges	184,958	137,930	125,000	175,785	168,957	
Income Taxes and VAT	88,110	230,488	190,194	95,111	412,167	
Service Charge Rebate	318,377	122,321	174,745	439,643	383,737	
Audit Fee/Consultant fee	40,000	40,000	42,670	45,000	100,000	
Salaries and Allowances	15,094,206	16,914,205	18,580,206	21,548,269	35,947,123	
Training Centre/Office Rent	1,179,600	1,286,650	1,313,375	1,371,800	3,130,712	
Stationery	489,884	389,976	495,146	618,996	1,410,896	
Traveling 162,227	248,558	240,292	377,152	565,492		
Telephone and Postage	191,950	195,831	218,884	281,598	258,631	
Office Maintenance Cost	192,221	277,671	390,756	611,599	1,637,031	
Fuel and Lubricant	312,813	328,558	336,762	410,425	725,955	
Gas, WASA and Electricity Bill	401,809	558,915	745,813	636,531	932,399	
Refreshment/Entertainment	148,073	149,249	188,334	316,513	515,882	
Staff Development Expenses	126,493	211,832	568,230	616,787	1,258,962	
Vehicle Maintenance Cost	208,094	142,292	202,791	124,782	157,667	
Legal Expenses	157,245	209,583	7,662	77,761	335,208	
Dev. Program Education, Health, ENRICH	-	-	270,688	227,975	325,367	
Software Maintenance cost	-	-	90,450	500,000	299,600	
Miscellaneous Expenses	136,005	412,891	290,522	300,727	477,368	
DMF Expenditure	320,400	270,000	219,000	258,000	39,000	
Loan Loss Provision Expenses	1,632,000	1,500,565	958,000	868,000	3,233,500	
Depreciation	411,256	410,074	389,778	393,537	319,087	
Reserve Expenditure	601,035	-	-	-	-	
Member welfare fund Exp.	29,054	-	-	-	-	
Provision for Expenses	8,250	8,524	116,040	-	610,028	
Total Expenditure	30,108,108	33,891,829	36,881,727	43,382,553	81,119,546	
Excess of Income over Expenditure	-		-	-	-	
Microcredit Surplus	5,200,090	5,535,949	3,316,350	13,840,618	21,584,248	
Total	35,308,198	39,427,778	40,198,077	57,223,171	102,703,794	

FACT AND KEY FIGURE OF BASTOB MICROFINANCE PROGRAMME

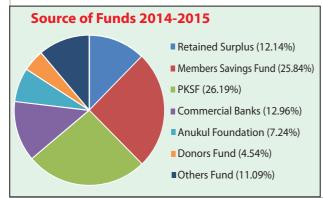
Dout! and and	Amounting in TK.						
Particulars:	Financial Year						
	2011-12	2012-13	2013-14	2014-15	2015-16		
A. Institutional Profile							
Number of Districts	6	6	6	8	9		
Number of Upazilas	12	12	12	24	25		
Number of Unions	34	34	34	59	92		
Number of Villages	235	235	235	357	778		
Number of Branches	10	10	10	18	33		
Number of Loan	8,999	8,131	7,695	11,429	22,582		
Total Personnel	65	71	71	96	166		
Total Collection Personnel	35	38	38	53	106		
Number of Clients	11,741	11,576	10,665	14,497	26,951		
Number of Active borrowers	8,703	9,170	8,739	11,171	21,744		
Brower/Client ratio	74.12%	79.22%	81.94%	77.06%	80.68%		
B Savings Portfolio (BD Taka)							
Yearly Savings Deposit	44,527,439	48,067,973	55,763,460	90,844,530	164,459,082		
Cumulative Savings Deposit	178,470,749	226,538,722	282,302,182	373,146,712	537,605,794		
Interest on savings	2,754,836	3,160,069	3,811,192	4,149,240	8,950,044		
Yearly Savings Withdrawals	33,368,168	37,649,148	42,934,347	64,394,520	79,476,123		
Savings Portfolio	56,974,798	67,393,623	80,222,736	106,672,746	191,655,705		
Savings Portfolio Growth	24.36%	15.46%	15.99%	24.80%	44.34%		
Savings Portfolio to Total Assets	26.84%	27.70%	29.69%	29.07%	29.92%		
Savings Portfolio to Loan Portfolio	35.30%	40.92%	43.77%	39.12%	35.56%		
C Loan Portfolio (BD Taka)							
Yearly Loan Disbursed	301,175,000	289,768,000	320,388,000	467,246,000	891,518,000		
Cumulative Loan Disbursed	1,192,599,000	1,482,367,000	1,802,755,000	2,270,001,000	3,161,519,000		
Yearly Loan Recovered	267,583,453	286,484,878	301,803,642	377,824,012	625,256,499		
Cumulative Loan Recovered	1,031,179,565	1,317,664,443	1,619,468,085	1,997,292,097	2,622,548,596		
Loan Portfolio	161,419,435	164,702,557	183,286,915	272,708,903	538,970,404		
Loan Portfolio Growth	26.28%	2.03%	11.28%	48.79%	97.64%		
D Assets & Liabilities							
Total Assets	212,255,442	243,326,740	270,204,265	366,908,671	640,639,239		
Total Liabilities	189,498,587	215,666,818	235,222,638	316,776,078	568,942,684		
Total Equity	22,756,855	27,659,922	34,981,627	50,132,593	71,696,555		
Liquidity	29.64%	51.82%	42.39%	37.39%	23.13%		
E Sustainability/ Profitability							
Return on Equity (ROE)	26.03%	19.97%	9.98%	32.30%	34.94%		
Return on Assets	2.69%	2.21%	1.22%	4.31%	4.22%		
Financial Self-Sufficiency	106.61%	105.76%	101.83%	123.27%	118.33%		
Operating Self-Sufficiency	117.27%	116.33%	108.96%	131.90%	126.61%		
F Portfolio Quality							
On Time Recovery Rate (OTR)	99.58%	99.62%	98.92%	97.04%	97.26%		

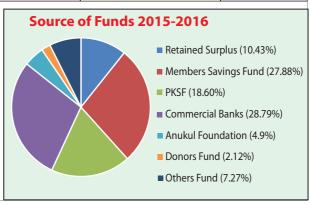
Portfolio at Risk	3.53%	3.40%	3.29%	3.19%	1.75%
G Assets/ Liability Management					
Yield on Gross Portfolio	23.84%	22.70%	21.69%	24.10%	24.38%
Current Ratio	1.25:1	1.34:1	1.29:1	0.65 : 1	1.21:1
Annual Growth to Total Assets	21.13%	14.64%	11.05%	35.79%	74.60%
H Leverage					
Debt to Equity	7.73 : 1	7.20 : 1	7.43 : 1	6.96 :1	8.50 : 1
Debt Service Coverage Ratio	1.08	1.07	1.04	1.13	1.06
Equity as Percent of Total Assets	11.39%	12.12%	12.29%	13.66%	11.19%

Doubles I am	Amounting in TK					
Particulars:	Financial Year					
	2011-12	2012-13	2013-14	2014-15	2015-16	
I Efficiency/Productivity						
Credit Officer (CO) Productivity	35	38	38	53	106	
Credit Officer (CO) Loan BDT	4,611,984	4,334,278	4,823,340	5,145,451	5,084,626	
Credit Officer (CO) Savings BDT	1,627,851	1,773,516	2,111,125	2,012,693	1,808,073	
Loan Disbursed Per Credit Officer (CO)	8,605,000	7,625,474	8,431,263	8,815,962	8,410,547	
Average Disbursement Loan Size (BDT)	33,468	35,637	41,636	40,882	39,479	
Average Outstanding Loan Size (BDT)	17,937	20,256	23,819	23,861	23,867	
Cost of per Loan Made (BDT)	3,193	4,084	4,810	3,796	3,592	
Income of per Loan Made (BDT)	3,924	4,849	5,241	5,007	4,548	
Cost of per Money Lent Tk.1.00 (BDT)	0.10	0.11	0.12	0.09	0.09	

Financial SummarySource of Funds/Grants Composition (Donor Wise) 2014-2015 and 2015-2016

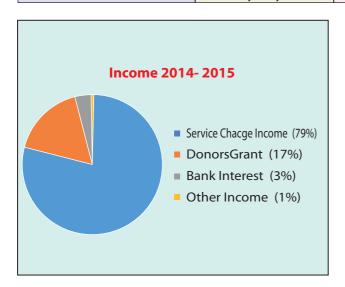
Particulars	2014-2015 Taka	%	2015-2016 Taka	%
Retained Surplus	50,132,593	12.14%	71,696,555	10.43%
Members Savings Fund	106,672,746	25.84%	191,655,705	27.88%
PKSF	108,116,665	26.19%	127,849,998	18.60%
Commercial Banks	53,500,000	12.96%	197,900,000	28.79%
Anukul Foundation	29,874,647	7.24%	33,693,252	4.90%
Donors Fund	18,727,016	4.54%	14,578,723	2.12%
Others Fund	45,789,085	11.09%	50,003,463	7.27%
Total	412,812,752	100%	687,377,696	100%

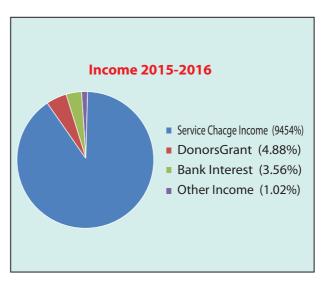




Revenue Income 2014-2015 and 2015-2016

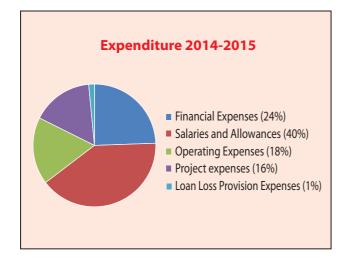
Total	70,761,433	100%	106,279,298	100.00%
Other Income	612,014	1%	1,084,802	1.02%
Bank Interest	2,329,939	3%	3,786,488	3.56%
Donors' Grant	12,027,088	17%	5,183,489	4.88%
Service Charge Income	55,792,392	79%	96,224,519	90.54%
Particulars	2014-2015 Taka	%	2015-2016 Taka	%

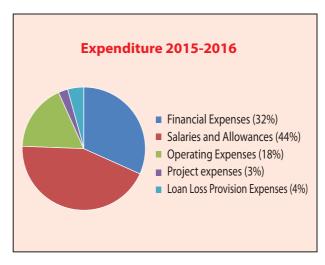




Expenditu e 2014-2015 and 2015-2016

Particulars	2014-2015 Taka	%	2015-2016 Taka	%
Financial Expenses	14,160,115	24%	28072810	32%
Salaries and Allowances	23,313,130	40%	39076923	44%
Operating Expenses	10,330,915	18%	15847230	18%
Project expenses	9,395,280	16%	2449226	3%
Loan Loss Provision Expenses	868,000	1%	3233500	4%
Total	58,067,440	100%	88,679,689	100%







M. M. RAHMAN & CO.

Chartered Accountants

M Obaidur Ragnan, FCA Rafiqul Islam Shan, FCA Md. Shah Alan Mridha, FCA TEL: +880-2-8129737 CELL:01775-889878 E-mail:rikhan@agni.com n.mrahman58@yahoo.com

Independent Auditor' Report

To the Members of General Body of BASTOB Initiative for People's Self-Development Consolidated Accounts of BASTOB
For the Year ended 30 June 2016

We have audited the accompanying Financial Statements of BASTOB-Initiative for People's Self—Development which comprise the statements of financial Position as at June 30, 2016 and the statement of comprehensive Income, Statement of Cash Flows, Receipts and Payments Statement, Statement of Changes in Equity for the year then ended June 30, 2016 and a summary of significant accounting policies and other explanatory notes.

Management responsibilities for the Financial

BASTOB-Initiative for People's Self-Development Management is responsible for the preparation and fair presentation of these financial statements in accordance with International financial reporting standards, and for such internal control as management determines is necessary to enable the preparation of financial statements that free from material misstatement.

Auditor' Responsibility

Our responsibility is to express an independent opinion on these financial statements based on our audit. We conducted our audit in accordance with International standards on Auditing (ISA), as adopted by the Institute of Chartered Accountants of Bangladesh (ICAB), those standards require that we plan and perform the audit to obtain reasonable assurance about whether the financial statements are free from material misstatement. An audit includes examining, on a test basis, evidence supporting the amounts and disclosures in the financial statements.

Opinion

In our opinion, the financial statements present fairly, in all material respects, the financial position of BASTOB-Initiative for People's Self–Development as at June 30, 2016. And its financial performance and its cash flows for the year ended June 30, 2016 in accordance with International financial Reporting Standards (IFRS) and other applicable laws and regulation including MRA guidelines.

We also report that:

- a) We have obtained all the information and explanations, which to the best of our knowledge and belief were necessary for the purpose of our audit and made due verification thereof.
- b) In our opinion, proper books of accounts as required by law and MRA Acts & Rule have been kept by BASTOB-Initiative for People's Self-Development so far as it appeared from our examination of those books, and
- c) In our opinion, the Statement of Financial Position and the Statement of Comprehensive Income dealt with by the report are in agreement with the books of accounts.

Dated: The Dhaka The 31 January, 2017 M.M. Rahman & CO.

Chartered Accountants

BASTOB-Initiative for People's Self-Development

Consolidated Statement of Financial Position As at 30 June, 2016

Annexure-A1/2

Properties and Assets	Notes	es Consolidated Accounts	
		2015-2016	2014-2015
Non- Current Assets:			
Property, Plant and Equipment	6.00	36,621,732	29,365,056
Investment	7.00	70,303,488	61,562,796
PF Loan to Staff	8.00	2,241,997	1,922,476
Total Non-Current Assets		109,167,217	92,850,328
Current Assets:			-
Loan to Clients:			
Small Business Sector	9.01	202,954,066	66,966,781
Services Sector	9.02	26,735,734	32,541,695
Processing Sector	9.03	7,274,637	13,236,695
Agriculture Sector	9.04	302,005,967	159,963,732
Total Loan to Clients		538,970,404	272,708,903
Accounts Receivable-Advance	10.00	26,824,737	25,890,780
Cash in hand	11.00	380,517	355,356
Cash at Bank	12.00	12,073,171	21,007,385
Total Current Assets:		39,278,425	47,253,521
Total Properties and Assets		687,416,046	412,812,752
			-
Capital Fund & Liabilities			
Capital Fund:			
Cumulative Surplus	13.00	59,761,024	40,335,201
Reserve Fund	14.00	6,640,114	4,481,689
Loan Loss Reserve Fund (Good Loan)	15.00	5,295,417	2,640,145
Disaster Management Fund (DMF)	16.00	-	2,675,558
Total Capital Fund		71,696,555	50,132,593
Non- Current Liabilities:			-
Accounts Payable	17.00	375,578,154	210,606,159
Staff Security Fund	18.00	31,369	36,369
Organizational Sustainability Fund (OSF)	19.00	5,687,546	5,498,313
Staff Provident Fund	20.00	21,063,656	17,262,558
Staff Gratuity Fund	21.00	4,523,364	4,515,406
Staff Family Security Fund (SFSF)	22.00	1,108,941	939,490
Total Non- Current Liabilities		407,993,030	238,858,295
Current Liabilities:			-
Members Savings Deposit	23.00	191,655,705	106,672,746
Loan risk Fund (Member welfare)	24.00	12,982,435	12,518,903
Loan Loss Reserve Fund	15.00	3,383,213	2,993,490
Project Unspent Fund	25.00	(1,672,971)	(471,331)
Revaluation Reserve Fund	26.00	83,500	83,500
Provision on Expenses	0.00	63,290	-
Accumulated Depreciation Fund	6.01	1,231,289	2,024,556
Total Current Liabilities		207,726,461	123,821,864
Total Capital Fund & Liabilities		687,416,046	412,812,752

Prof. Dr. Md. Golam Samdani Fakir Chairperson Ruhi Das Executive Director

Md. Jamal Hossain Director Admin.

Signed in terms of our report of even date annexed.

Chartered Accountants OHAKIN*

M.M. RAHMAN & CO. Chartered Accountants

Dated the Dhaka The 31 January, 2017

BASTOB-Initiative for People's Self-Development

Consolidated Accounts Statement of Comprehensive Income

For the year ended June, 30, 2016

Particulars	Notes	Consolidated A	ccounts
		2015-2016	2014-2015
INCOME:			
Service Charges on Loan		95,611,986	46,088,957
Overhead from Projects Fund		70,528	9,469,275
Bank Interest		356,291	751,805
Bank Interest on FDR		3,430,197	1,578,134
Membership Fees		202,560	67,420
Sale of pass books and loan forms		339,445	166,740
Miscellaneous Income		1,084,802	360,514
Sale of Old Motorcycle		-	168,000
Donation Received		5,183,489	12,027,088
Total:		106,279,298	70,677,933
Other Comprehensive Income		-	83,500
Total Income:		106,279,298	70,761,433
EXPENDITURE:			
Service Charge paid to PKSF		5,848,584	6,189,076
Service Charge paid to Anukul Foundation		2,453,701	2,748,246
Service Charge paid to Bank		10,622,448	-
Interest on Members Savings		8,950,044	4,149,240
Bank and TT/DO Charges		198,033	191,130
Income Taxes and VAT		489,092	97,481
Loan Interest		-	442,780
Service Charge Rebate		383,737	439,643
Audit Fee		100,000	47,500
Salaries and Allowances		39,076,923	23,313,130
Training Centre/Office Rent		3,602,054	1,815,600
Stationery		1,424,554	687,757
Traveling		597,194	451,241
Telephone and Postage		258,631	281,598
Office Maintenance Cost		1,694,378	634,129
Fuel and Lubricant		739,511	421,769
Gas, WASA and Electricity Bill		970,423	678,257
Refreshment/Entertainment		515,882	316,513
Staff Development Expenses		1,577,909	1,194,164
Vehicle Maintenance Cost		57,667	124,782

Legal Expenses	304,922	77,761
Training, Meeting & Seminar	685,662	470,015
Allowance for Instructors	382,433	455,242
Education Program	1,053,600	626,970
Software Maintenance cost	739,600	500,000
Miscellaneous Expenses	793,854	648,599
Consultancy fee	-	150,000
Cyclone Resisting House Making	-	6,000,460
Installation of Tube-Wells	-	766,200
Installation of Sanitary Latrine Sets	-	832,533
Overhead Cost	261,863	802,414
Health Program	540,653	491,050
Scholarship to Poor Children	521,650	442,200
Monitoring and Reporting	67,200	54,500
Parents Meeting	4,260	5,923
DMF Expenditure	39,000	258,000
Loan Loss Provision Expenses	3,233,500	868,000
Depreciation	327,437	393,537
Provision for Expenses	63,290	-
Total Expenditure	88,679,689	58,067,440
Microcredit Surplus	18,811,544	13,840,618
Revaluation Surplus	83,500	
Project Unspent Fund	(1,295,435)	(1,146,625)
Total	106,279,298	70,761,433

Prof. Dr. Md. Golam Samdani Fakir Chairperson

Ruhi DasMd. Executive Director Jamal Hossain Director Admin.

Signed in terms of our report of even date annexed.

Dated the Dhaka The 31 January, 2017



M.M. RAHMAN & CO. Chartered Accountants

BASTOB-Initiative for People's Self-Development

Consolidated Accounts

Cash Flow Statement for the period ended 30 June, 2016

Annexure-A1/5

		Consolidate Accounts		
Α	CASH FLOW FROM OPERATING ACTIVITIES:	2015-2016	2014-2015	
	Surplus for the period	21,563,962	13,840,618	
	Prior year adjustment			
	Add: Amount considered as non-cash items:			
	Loan loss provision	389,723	868,000	
	Disaster Management Fund Provision	-	442,744	
	Depreciation for the year	(793,267)	(805,539)	
	Sub-Total of non-cash items(403,544)	505,205		
	Loan disbursed to Members	266,261,501	89,421,988	
	Increase/decrease in staff loan319,521	(427,926)		
	Increase/decrease in interest receivables		-	
	Increase/decrease in Ioan to Project unspent		-	
	Increase/decrease in advance deposit & prepayment	933,957	572,384	
	Other Investment	-		
	Increase/decrease in Provision for Expenses		-	
	Sub-Total of non-cash items267,514,979	89,566,446		
	Net Cash used in Operating Activities	(246,354,561)	(75,220,623)	
В	Cash Flows from Investing Activities:			
	Acquisition of Property, Plant and equipment	7,256,676	39,998	
	Investments	8,740,692	12,544,954	
	Net Cash used in Investing Activities	15,997,368	12,584,952	
С	Cash flows from Financing Activities:			
	Loan received from PKSF & Others	164,971,995	63,675,689	
	Members savings deposits	84,982,959	26,450,010	
	Loan risk Fund	463,532	3,495,250	
	Organizational Sustainability Fund (OSF)	189,233	39,951	
	Staff Provident Fund	3,801,098	2,695,047	
	Staff Gratuity Fund	7,958	99,592	
	Staff Security Fund	(5,000)	(15,000)	
	Staff Family Security Fund (SFSF)	169,451	111,307	
	Provision for Expenses	63,290	(116,040)	
	Project unspent Fund	(1,201,640)	(1,230,125)	
	Donation Unspent	-		
	Revaluation Reserve Fund	-	83,500	
	Net Cash used in Financing Activities	253,442,876	95,389,181	
D	Net Increase/decrease (A-B+C)	(8,909,053)	7,583,606	
	Add. Cash and Bank Balance at	21,362,741	13,779,135	
	the beginning of the year			
	Cash and Bank Balance at the end of the year	12,453,688	21,362,741	

This .

Prof. Dr. Md. Golam Samdani Fakir

Chairperson Director

Rus. Due

Ruhi Das Executive Md. Jamal Hossain Director Admin.

Signed in terms of our report of even date annexed.

Date: The Dhaka The 31 January, 2017 Chartered & Accountants & HAKA*

M.M. Rahman & Co Chartered Accountants

BASTOB Initiative For People's Self Development

Consolidated Accounts

Statement of Changes in Equity As at June 30, 2016

Annex-A1/6

Particulars	Amount in BDT				
	Surplus	Reserve Fund	LLP	DMF	Total
Balance as on 30.06.2015	40,335,201	4,481,689	2,640,145	2,675,558	50,132,593
Add: Surplus during the year	18,811,544	-	-	-	18,811,544
Add: Prior Year Adjustment	-	-	2,655,272	-	2,655,272
Add. Interest of DMF				58,146	58,146
Add: Transfer from Surplus	2,772,704	-	-	-	2,772,704
Add: Provision during the year	-	-	-	39,000	39,000
Sub-Total	61,919,449	4,481,689	5,295,417	2,772,704	74,469,259
Less: Transfer to Reserve Fund	(2,158,425)	2,158,425	-	2,772,704	2,772,704
Balance as on 30.06.2016	59,761,024	6,640,114	5,295,417	-	71,696,555
Balance as on 30.06.2014	27,878,645	3,097,627	2,640,145	2,675,558	36,291,975
Add: Surplus during the year	13,840,618	-	•	-	13,840,618
Add: Prior Year Adjustment	-		-	-	-
Add: Transfer from Surplus	-	-	-	-	-
Add: Provision during the year	-	-	-	-	-
Sub-Total	41,719,263	3,097,627	2,640,145	2,675,558	50,132,593
Less: Transfer to Reserve Fund	-	1,384,062	-	-	
Balance as on 30.06.2015	41,719,263	4,481,689	2,640,145	2,675,558	50,132,593

As per Micro Credit Regulatory Authority (MRA) letter No. Memo. MRA/Circular Letter No. Regu-17, Dated 08/5/2013 equity fund will be the cumulative Surplus. Restricted Reserve-Fund and 1%, Reserve Fund against standard loan. For this reason equity Fund rectified this year.

Rue. Due

Prof. Dr. Md. Golam Samdani Fakir Chairperson

Ruhi Das Executive Director Md. Jamal Hossain Director Admin.

Signed in terms of our report of even date annexed

Dated the Dhaka January 31, 2017

Chartered Contact Accountants OHAK

M.M RAHMAN & CO Chartered Accountants

NOTES TO THE BALANCE SHEET

		June-16 Amount (Taka)	June-15 Amount (Taka)
6.00	Property, Plant and Equipment Opening Balance	29,365,056	29,325,058
	Add: Purchase during the year Add: Revaluation of Old Assets	8,377,380 -	1,155,574 83,500
	Less: Transfer during the year Less: Adjusted during the year	1,120,704	- 1,199,076
	Total Cost Value	36,621,732	29,365,056
6.01	Accumulated Depreciation Fund		
	Opening Balance	2,024,556	2,830,095
	Add: Addition during the year Less: Adjustment during the year	327,437 1,120,704	393,537 1,199,076
7.00	Balance	1,231,289	2,024,556
7.00	Investments Opening Balance as on 1st July	61,562,796	49,017,841
	Add. New FDR this year	21,789,920	25,947,252
	Add- Accrued Interest Less. Encashment	3,430,197 16,479,425	1,578,134 14,980,43
	Balance	70,303,488	61,562,796
8.00	PF Loan to Staff Opening Balance as on 1st July	1,922,476	2,350,402
	Add-This year disbursement Less-This year realization	1,638,666 1,319,145	767,778 1,195,704
	Balance	2,241,997	1,922,476
9.00 9.01	Loan to Members: Small Business Sector:		
9.01	Opening Balance as on 1st July	66,966,781	57,426,893
	Add. Disburse this year Less. Realization	331,500,000	205,015,000
	Balance	195,512,715 	195,475,112 66,966,78
9.02	Services Sector	22.541.605	27.011.001
	Opening Balance as on 1st July Add. Disburse this year	32,541,695 102,050,000	37,011,081 102,050,000
	Less. Realization	107,855,961	106,519,386
9.03	Balance Processing Sector	26,735,734	32,541,695
	Opening Balance as on 1st July	13,236,695	12,166,941
	Add. Disburse this year Less. Realization	117,550,000 123,512,058	7,550,000 6,480,246
	Balance	7,274,637	13,236,695 9.04
9.04	Agricultural Sector Opening Balance as on 1st July	159,963,732	76,682,000
	Add. Disburse this year	340,418,000	152,631,000
	Less. Realization Balance	198,375,765 	69,349,268 159,963,732
10.00	Accounts Receivable-Advance Add-This year Payment	25,890,780 68,685,173	25,318,396 19,746,369
	Less-This year Adjustment	56,243,584	19,173,985
11.00	Balance Cash in hand	38,332,369	25,890,780
11.00	Opening Balance as on 1st July	355,356	306,596
	Add. Cash received during the year Less. Cash payments during the year	1,550,360,456 1,550,335,295	751,151,863 751,103,103
	Total	380,517	355,356 12.00
12.00	Cash at Bank Opening Balance as on 1st July	21,007,385	13,472,539
	Add. Deposit during the year	2,697,836	13,771,224
	Less. Withdrawal during the year Total	11,632,050 12,073,171	6,236,378 21,007,385
13.00	Cumulative Surplus:	12,0/3,1/1	21,007,383
	Opening Balance as on 1st July	40,335,201 18,811,544	30,976,272
	Add. Surplus during the year Add: Prior year adjustment	18,811,544 2,772,704	13,840,618 -
	•	61,919,449	44,816,890
	Less. Transfer to Reserve Fund Balance	2,158,425 59,761,024	4,481,689 40,335,201
		37/701/02-7	.0,000,201

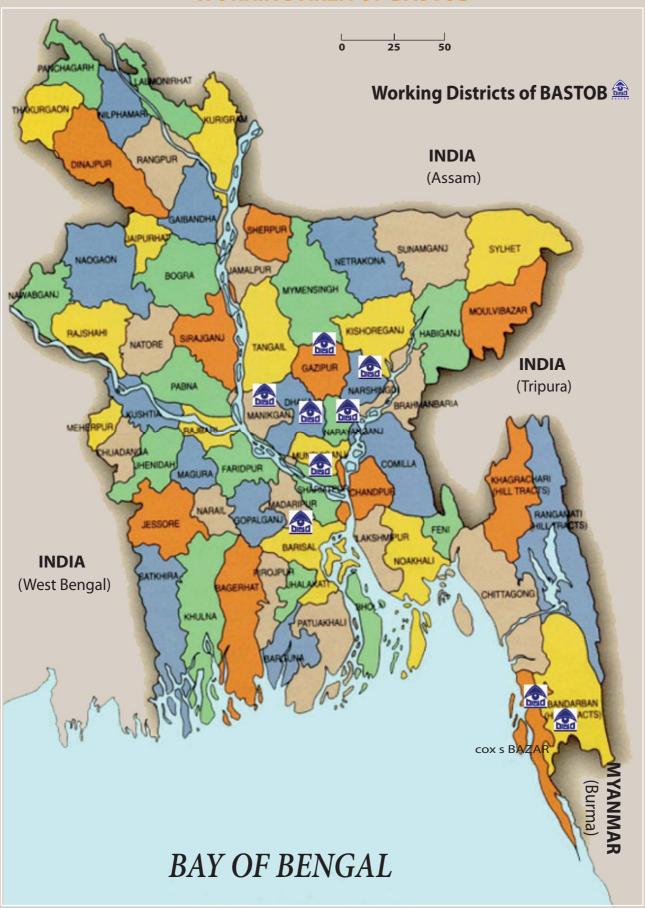
14.00	Reserve Fund:		
	Opening Balance as on 1st July	4,481,689	3,097,627
	Add: Created during the year	2,158,425	1,384,062
	Less. Adjustment during the year Balance	6,640,114	4,481,689
15.00	Loan Loss Provision		4)401)003
	Opening Balance as on 1st July	5,633,635	4,765,635
	Add: Provision made during the year	3,233,500	868,000
	Add: Adjust	1,663,424	
	Less: Transfer to Capital Fund	5,295,417	2,640,145
	Less. Write off during the year	1,851,929	2 002 400
16.00	Balance Disaster Mitigation Fund (DMF)	3,383,213	2,993,490
10.00	Opening Balance as on 1st July	2,675,558	2,232,814
	Add: Provision made during the year	39,000	442,744
	Less: Transfer to Surplus	58,146	· -
	Less. Payments during the year	2,772,704	
47.00	Balance	_	2,675,558
17.00	Accounts Payable	210 606 150	146 020 470
	Opening Balance as on 1st July Add. Received this yr.	210,606,159 171,578,182	146,930,470 188,877,345
	Add Add	171,376,162	100,077,343
	Less. Loan Refund	139,483,797	125,201,656
	Balance	242,700,544	210,606,159
18.00	Staff Security Fund:		
	Opening Balance as on 1st July	36,369	51,369
	Add. Received this yr.	-	15,000
	Less. Refund this year Balance	5,000 31,369	15,000 36,369
19.00	OSF Fund		30,309
	Opening Balance as on 1st July	5,498,313	5,358,362
	Add: Received during the year	189,179	139,951
	Add: Transfer from surplus	-	-
	Less. Loan Payment during the year		- - -
20.00	Balance Staff Provident Fund	5,687,492	5,498,313
20.00	Opening Balance as on 1st July	17,262,558	14,567,511
	Add: Contribution during the year	4,801,493	3,537,409
	Add: Transfer from this year surplus	-	-
	Less. Refund during the year	1,000,395	842,362
21.00	Balance	21,063,656	17,262,558
21.00	Staff Gratuity Fund	4,515,406	4,415,814
	Opening Balance as on 1st July Add: Contribution during the year	337,778	321,967
	Add: Transfer from this year surplus	-	-
	Less. Refund during the year	324,489	222,375
	Balance	4,528,695	4,515,406
22.00	Staff Family Security Fund (SFSF)	030,400	020.102
	Opening Balance as on 1st July Add: Received during the year	939,490	828,183 139,708
	Add: Transfer from surplus	189,359	139,700
	Less. Payment during the year	19,890	28,401
	Balance	1,108,959	939,490
23.00	Members Savings Deposit	<u> </u>	
	Opening Balance as on 1st July	106,672,746	80,222,736
	Add: Received during the year Less. Refund during the year	164,459,082 79,476,123	90,844,530 64,394,520
	Balance	191,655,705	106,672,746
24.00	Loan risk Fund (Member Wefare)		100/07 2/7 40
	Opening Balance as on 1st July	12,518,903	9,023,653
	Add: Received during the year	3,744,830	5,016,577
	Add: FDR Interest	-	4 504 227
	Less. Refund during the year Balance	1,617,874 14,645,859	1,521,327 12,518,903
25.00	Project Unspent Fund	14,043,839	12,310,303
25.00	Opening Balance as on 1st July	(471,331)	758,794
	Add: Received during the year	(1,295,435)	(1,230,125)
	Less: Payment during the yr.		
	Balance	(1,766,766)	(471,331)
26.00	Revaluation Reserve Fund:	03.500	
	Opening Balance as on 1st July	83,500 83,500	92.500
	Add: Received during the year Less: Payment during the yr.	83,500	83,500
	Balance	167,000	83,500
	Darante	107,000	03,300

BASTOB Branch Offices

Name of Branch	Addresses	Phone	E-Mail Address
Paragram Branch	Vill: Paragram, P.O: Koilail, Upz: Nawabgonj, Dhaka	01713387354	bastobparagram@gmail.com
Solla Branch	Vill: Sholla, P.O: Sholla, Nawabgonj, Dhaka	01713387360	bastobsholla@gmail.com
Ruhitpur Branch	Vill: Ruthipur, Keranigonj, Dhaka	01713387361	bastobruhitpur@gmail.com
Kholamora Branch	Kholamora , Keranigonj, Dhaka	01713387363	bastobkholamora@gmail.com
Badhaldi Branch	Baunia Bazar, Turag , Dhaka	01713387366	bastobbadhaldi@gmail.com
Kadamtoli Branch	Kadomtoli, Keranigonj, Dhaka	01713387370	bastobkadomtoli@gmail.com
Jirani Branch	Tenguri, JiraniBazar, p.o: bksp, savar dhaka	01713387371	bastobjirani@gmail.com
Jamgora Branch	Jamgora Bazar, Ashulia, Dhaka	01713387372	bastobjamgora@gmail.com
Sarulia Branch	Shafiuddin Market, Dokkhin Sarulia, Dhaka	01713387373	bastobsarulia@gmail.com
Joypara Branch	Vill: Notakhola, P.O &Upz.: Dohar, Dhaka	01713387374	bastobjoypara@gmail.com
Meghula Branch	Haller Bazar, P.O.: Dohar, upz: dohar, dhaka	01713387375	bastobmeghula@gmail.com
Uttar Khan Branch	Uttarkhan, Dhaka	01713387377	bastobuttarkhan@gmail.com
Dhamrai Branch	Dhamrai,Dhaka	01713387382	bastobdhamrai@gmail.com
Nawabgonj Branch	Nawabgonj, Dhaka	01713387383	bastobnawabgonj@gmail.com
Sonargaon Branch	Vill: Hatkopa, P.O & upz.: sonargoan,	01713387385	bastobsonargaon@gmail.com

Tarabo Branch	Borabo Bazar, P.O.: Tarabo, Rupganj, Narayangonj	01713387389	bastobtarabo@gmail.com
Delpara Branch	Delpara, Fatulla, `Narayangonj	01713387394	bastobdelpara@gmail.com
Bandor Branch	Bandor Narayangonj	01713387398	bastobbandor@gmail.com
Mouchak Branch	Vill. & P.O. Mouchak, Upz : Kaliakoir, Gazipur	01713387420	bastobmouchak@gmail.com
Panchrukhi Branch	Vill& P.O.: Panchrukhi, Upz: Araihzar, Dist: Narayangonj	01713387399	bastobpanchrukhi@gmail.com
Tongi Branch	Tongi Bazar, Gazipur	01713387407	bastobtongi@gmail.com
Board Bazar Branch	Board Bazar, Gazipur	01713387412	bastobboadbazar@gmail.com
Madhobi Branch	Vill : Choto Madhobdi, P.O: Mahobdi, Thana: Narsingdi Sadar, Narsingdi	01713387424	bastobmadhobdi@gmail.com
Panchdona Branch	Vill:ChotoMadhobdi, P.O.: Panchdona, Thana: Narshingdi Sadar, Narsingdi	01713387428	bastobpanchdona@gmail.com
Nimtoli Branch	Vill: Nimtoli, P.O: Shikapur, Upz.: Sirajdikhan, Munshiganj	01713387430	bastobnimtoli@gmail.com
Bhagyakul Branch	Balasur Bazar, P.O. Bhagyakul, Upz.: Sreenagar, Munshiganj	01713387432	bastobbhagyakul@gmail.com
Chakaria Branch	Bhoramohuri, Chakaria, Cox's Bazar	01713387436	bastobchakaria@gmail.com
Malumghat Branch	Malumghat Bazar, Dulahazara, Cox's Bazar	01713387437	bastobmalumghat@gmail.com
Cox's Bazar Branch	Saimon Road, Baharchora, Cox's Bazar	01713387439	bastobcoxsbazar@gmail.com
Bangla Bazar Branch	Bangla Bazar, Cox's Bazar Sadar	01713387446	bastobbanglabazar@gmail.com
Shilkhali Branch	Shilkhali, Pekua, Cox's Bazar	01713387448	bastobshilkhali@gmail.com

WORKING AREA OF BASTOB



Edited by

Ruhi Das

Editorial Advisors

Md. Gias Uddin Ahmed Ms. Marcellina T. Ramos

Contributors

Md. Jamal Hossain Ranjit Ch. Das Hari Narayan Das Roni Kingshu Kumer Majumder Rustom Ali Mollah Protap Kumer Roy Humayun Kabir Chowdhury Jahanara Hasan

Published by

BASTOB

Initiative for People's Self-Development 6/20 Humayun Road, Block- B Mohammadpur, Dhaka-1207 Bangladesh E-Mail: bastobbangladesh@gmail.com info@bastob.org, Web: www.bastob.org fi www.facebook.com/bastobbangladesh

Cover Design

Mr. Ashish Halder

Printed by

MAC PRINT Cell:01849-572168,01712-107492



Initiative for People's Self-Development

6/20 Humayun Road, Block-B, Mohammadpur, Dhaka-1207, Bangladesh Phone: +880-2-8128805/9111531, Fax: +880-2-9121586 E-mail: bastobbangladesh@gmail.com, info@bastob.org, Web Site: www.bastob.org